


CONTENTS

DISCLAIMER

1.	OVERVIEW	03
1.1	BAYANAT'S PURPOSE, VISION, MISSION AND VALUES	05
1.2	BOARD & MANAGEMENT TEAM	07
1.3	CHAIRMAN'S MESSAGE	11
1.4	MANAGING DIRECTOR'S MESSAGE	13
2.	FINANCIAL REPORT	19
2.1	GENERAL CONTEXT FOR 2023	21
2.2	REVENUES	23
2.3	GROSS PROFIT	25
2.4	EBITDA	26
2.5	NET INCOME	27
2.6	BALANCE SHEET AND CASH	28
2.7	CORPORATE GOVERNANCE REPORT	31
3.	SUSTAINABILITY AND ESG	35
3.1	BAYANAT AT COP28	37
3.2	RAISING SOCIAL AWARENESS	38
3.3	SUSTAINABLE SOLUTIONS AND TECHNOLOGIES	39
3.4	INITIATIVES FOR SOCIAL GOOD	40
3.5	DIVERSITY AND EQUAL OPPORTUNITY	40
3.6	TRAINING AND DEVELOPMENT	4
3.7	GOVERNANCE	4:
4.	CONSOLIDATED FINANCIAL STATEMENTS	43
4.1	DIRECTORS' REPORT	45
4.2	INDEPENDENT AUDITORS' REPORT	47
4.3	CONSOLIDATED STATEMENT OF FINANCIAL POSITION	53
4.4	CONSOLIDATED STATEMENT OF PROFIT OR LOSS AND OTHER COMPREHENSIVE INCOME	5!
4.5	CONSOLIDATED STATEMENT OF CHANGES IN EQUITY	57
4.6	CONSOLIDATED STATEMENT OF CASH FLOWS	59
4.7	NOTES TO THE CONSOLIDATED FINANCIAL STATEMENTS	6



1. OVERVIEW

- 1.1 BAYANAT'S PURPOSE, VISION, MISSION AND VALUES
- 1.2 BOARD & MANAGEMENT TEAM
- 1.3 CHAIRMAN'S MESSAGE
- 1.4 MANAGING DIRECTOR'S MESSAGE



OUR VISION

Bayanat's vision is to play a leading role in the realisation of Al's potential to advance human progress. We aim to be the geospatial data partner of choice in our chosen markets, to be the geo-intelligence partner of choice in our chosen sectors, and to be the Al-powered data analytics partner of choice globally.

We will achieve our vision by delivering customized solutions that meet the unique needs of our clients and by continuing to invest in our people, our partnerships and our propositions.

OUR VALUES

From our state-of-the-art infrastructure in Abu Dhabi to the furthest orbital satellite, we will always combine the latest technologies with the brightest minds to deliver tangible, sustainable value to our customers, investors, colleagues and other key stakeholders.

In everything we do we are guided by a set of core values that underpin our culture:

- Customer-centricity: We are committed to understanding our customers' needs and to delivering solutions that exceed their expectations.
- Integrity: We conduct business with the highest ethical standards and always act in the best interests of our customers and stakeholders.
- Innovation: We foster a culture of innovation by encouraging our employees to think creatively and to explore new ideas.
- Collaboration: We believe that collaboration and teamwork are essential to achieving our goals, and we work closely with our customers and partners to deliver the best outcomes.
- Sustainability: We care for people by creating high value jobs in our business, by contributing to the economic prosperity of the communities we work in and by helping to protect the natural world around us.

BAYANAT'S PURPOSE, VISION AND VALUES

OUR PURPOSE

At Bayanat, we bring gamechanging advantages to our customers by giving them predictive capabilities that enable them to stay ahead of today.

With a history of innovation stretching back almost half a century, Bayanat has evolved from a UAE-focused mapping and surveying specialist into a geospatial artificial intelligence (AI) pioneer that's powering progress and transforming organizations around the world.

A trusted partner to governments and to companies in a growing number of sectors, we are a global leader in geo-intelligence and Alpowered data analytics.

With G42 as Bayanat's majority shareholder, we are at the heart of an ecosystem that's dedicated to inventing a better everyday and to championing AI as a powerful force to protect our planet and support our communities.



BOARD OF DIRECTORS







HE TAREQ AL HOSANI CHAIRMAN

Secretary General of Tawazun Economic Council.

Serves as the Chairman of GAL, Munich Health Daman Holding Ltd., as the Vice Chairman of Abu Dhabi Health Services (SEHA), Al Forsan International Sports Resorts and Abu Dhabi Airports Company (ADAC).

Board Member of a range of strategic entities including Yahsat, International Golden Group, EDGE, EDIC and others.

HE AHMED AL KUTTAB BOARD MEMBER

Director at ADNOC Group Executive Office.

Extensive experience in providing strategic guidance and leadership to large organizations.

Board member at ADNOC Distribution, Emirates Development Bank and ADNOC Trading.

XIAOPING ZHANG BOARD MEMBER

Chief Investment Officer of G42.

Extensive experience in AI/ Technology industry globally.

Served as Managing Partner at Ernst & Young in Far East Asia, and as Associate Principal for McKinsey & Company.





Elham Al Qasim is a senior executive and investment professional based in the UAE.

In her executive capacity Elham has served as CEO of Digital14, leading over 1,000 staff in delivering cybersecurity and digital solutions.



HASAN AL HOSANI BOARD MEMBER

Hasan is a technology and business leader with more than 20 years of experience. Prior to joining Bayanat, Hasan was a key member of G42's merger and acquisition team. He also co-founded SECUIRA, was a founding member of the Abu Dhabi Monitoring and Control Center (ADMCC) and served in various leadership positions for Advanced Integrated Systems (AIS/ATS).

MANAGEMENT TEAM





HASAN AL HOSANI MANAGING DIRECTOR

Our Managing Director, Hasan is a technology and business leader, bringing more than 20 years of experience to the task of leading Bayanat's expansion into geospatial artificial intelligence. Before joining Bayanat, Hasan was a key member of G42's merger and acquisition team. He also co-founded SECUIRA, was a founding member of the Abu Dhabi Monitoring and Control Center (ADMCC) and served in various leadership positions for Advanced Integrated Systems (AIS/ATS). Hasan holds a Master's Degree in Business Administration, is a Bachelor of Science in Electrical /Electronic Engineering and is currently working on his PhD thesis.

ABDULLA AL SHAMSI CHIEF OPERATING OFFICER

Abdulla Al Shamsi brings more than 20 years of leadership experience to the role of COO at Bayanat. He is tasked with increasing Bayanat's share in the rapidly growing Geospatial and Artificial Intelligence markets, whilst maintaining a lean and efficient operation. Abdulla is highly adept at enacting effective operational and financial procedures, and has served in various executive level roles at Abu Dhabi General Services PJSC (Musanada) and Abu Dhabi Gas Liquefaction Co. Limited (ADGAS), an ADNOC company. Abdulla holds a Master of Science in Management from the UK's University of Wales and a Bachelor of Science in Industrial Engineering.





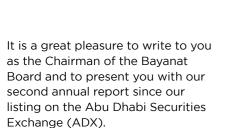
As the CTO, Dr. Fan outlines the technological vision of Bayanat, from optimizing the production workflow to augmenting the product portfolio with cutting-edge technology. Prior to joining Bayanat, Dr. Fan was leading the G42 map department, and one of the founding directors of the Inception Institute of Artificial Intelligence of G42. He also spent two and a half years with the New York University Abu Dhabi as a research fellow focusing on 3D Computer Vision. Dr. Fan has authored/co-authored over 100 papers in top AI conferences and journals, and he holds 5 US, Europe and China patents. Dr. Fan holds a PhD degree in Computer Vision and a MSc degree with distinction in Electrical Engineering from the University of Sheffield.



RENYL RAUF
CHIEF FINANCIAL OFFICER

A senior finance and transformation professional, Renyl brings more than 20 years of global experience to the role of CFO at Bayanat, where he leads the company's financial operations and strategy, and manages the financial performance of the company. Prior to joining Bayanat, Renyl held the role of VP - Group Finance at G42, Senior VP - Finance and Transformation at Jet Airways, and spent 10 years with Etihad Airways in various senior finance roles. Renyl has led Capital market and M&A transactions across multiple geographies and has a proven track record of delivering organizational scaling and hyperbolic growth across various industries. He played a key role in the IPO of Bayanat which was the most successful trading debut in the world of 2022 according to Bloomberg. A Certified Public Accountant (CPA), and Fellow Chartered Accountant (FCA), Renyl also holds a Bachelor of Commerce.





GLOBAL CHALLENGES. **LOCAL OPPORTUNITIES**

Throughout 2023, the world has been confronted with a variety of complex challenges. From a world economy that was showing better-than-expected, but slow growth, to a geopolitical environment filled with tensions, and the impact of severe weather events attributed to climate change.

Against this backdrop, it is remarkable to see how strongly the United Arab Emirates (UAE) has performed - and that holds particularly true for the non-oil sector. In the first half of 2023 alone, the country's overall economy grew by 3.7 percent. Related to this growth, we see a strong appetite for local investments, reflecting our own experience as Bayanat shares were 90x oversubscribed during its IPO on the ADX Market in the last quarter of 2022.

Bayanat is a prime example of why investors should be interested in UAE firms and stocks. Over the past year, Bayanat's revenue grew by 47% to reach AED 1.16 billion, while the total net profit increased by 15% to reach AED 232 million. In 2023 also, Bayanat continued to improve its strong balance sheet position with asset acquisitions, laying a strong foundation for sustainable. future revenue growth across existing and new areas of business.

THE RISE OF ARTIFICIAL **INTELLIGENCE (AI)**

Contributing to boosting investor confidence was our majority shareholder, G42. A key enabler in the development of the UAE's advanced technology and AI sector. Through G42, as well as its network of highly specialized portfolio companies, and of course,

HOSANI

HE TAREQ AL

CHAIRMAN OF THE BOARD

partnerships with leading international firms, such as Microsoft, OpenAI and Cerebras, the UAE continued to reinforce its position as a global AI leader in 2023.

Echoing His Excellency Omar Al Olama, the Minister of State for Artificial Intelligence's recent sentiments, at Bayanat we believe that the UAE will continue to become an important key global hub for the development and regulation of the most cutting-edge Al technologies. As a result, we firmly believe that through the sheer proximity and access to this conducive environment, Bayanat will be able to accelerate its own growth and business objectives in the form of ongoing collaboration and knowledge sharing.

THE CREATION OF AN AI-POWERED SPACETECH **CHAMPION**

With a deep-rooted understanding by the UAE's leadership of the potential that AI holds, the country is uniquely positioned to create a technology powerhouse that extends well beyond its frontiers.

The announcement that was therefore most pertinent was that of the proposed merger between Bayanat and Yahsat to establish SPACE42. This important merger demonstrates our commitment to being a leader in the industry now and in the years ahead. While merging two successful entities can come with its challenges, it provides a unique opportunity for global growth and to demonstrate leadership in the UAE.

Having proven to work well together

in the past, our goal is to bring significant value to both sets of stakeholders as we evolve with the rapidly changing dynamics of the industry. Al has functioned as a vital part of our business, and SPACE42 enables us to target a wider range of sectors and customers through an expanded geographic footprint. We can create entirely new Al-powered solutions while also delivering significant benefits to the customers and economies we serve.

THE FOUNDATIONS OF **BAYANAT'S SUCCESS**

Under the leadership of Hasan Al Hosani and his executive team, Bayanat was in a strong position to grow in both our home market, the UAE, and internationally, despite a sluggish world economy. Globally, attention and development in key sectors such as space, defense, ocean exploration, and AI amplified our company's strengths as the team generated product demand within our four main segments:

Smart Geospatial Solutions (SGS), **Smart Operations Solutions** (SOPS), Smart Space Solutions (SPAS), and Smart Mobility Solutions (SMOS).

Over the past twelve months, Bayanat strategically positioned itself as a leader of AI-powered geospatial intelligence solutions. Through our technological developments and strategic partnerships, we continued to deliver a diverse range of products and services spanning industries. Most notably this past year, our gIQ platform, the foundation powering our activities across all segments, promoted a collection of cutting-edge solutions to

government. government-affiliated, and private entities across sectors including energy, defense, transportation, space, and ocean exploration.

Bayanat is strongly integrated into everyday life in the UAE with the launch of our autonomous vehicles, enabling users to experience our AI expertise in action. Not only does our work enhance people's lives, but it supports national strategies to shift towards smart and sustainable public transport solutions and reinforce efforts to develop cities fit for the future.

In the UAE and beyond, customers who engage with our technology will experience the digital efficiency enabled by our AI-led capabilities in areas such as data analysis, digital twin modeling, and cloud computing. Bayanat, along with other public entities, is focused on enhancing the UAE's clean, safe, and well-managed society through innovative AI-technologies. Through all our endeavors, we remain committed to protecting our planet and the communities that we serve.

THE UNWAVERING SUPPORT OF **OUR INVESTORS**

Finally, I extend my sincere appreciation to every investor for their ongoing trust, belief, and support in Bayanat. Together, as we continue to deliver on our vision, we remain committed to building a commercially focused ecosystem with AI at its foundation.





MANAGING DIRECTOR'S MESSAGE

2023 has been a strong year for Bayanat. Following the success of our first year as a publicly traded company on ADX we have established ourselves as a leading force in Al-powered geospatial solutions. As the world has rapidly welcomed the use of Al, our focus on development and innovation has pushed our products across industries and the globe.

Bayanat's strategic essence and unique advantage have become more pronounced over the last year, anchored in two significant strengths: unparalleled data acquisition and access, as well as the cultivation of the advanced Al-driven analytics platform, glQ.

Embracing the surge in space-based data utilization, Bayanat has refined its high-tech data acquisition approach. This strategy not only broadens its spectrum of data sources, but also propels the company toward rapid expansion. The exclusive access to a vast array of geospatial data has enabled Bayanat to fine-tune its ability to derive meaningful insights from complex data sets with Al, greatly improving efficiency and the decision-making process.

The transformation of raw data into actionable insights through AI positions Bayanat to spearhead innovation and enhance efficiency across various operations. From optimizing processes, to detecting early signs of changes, the wide-ranging utility of Bayanat's AI-enabled gIQ platform transcends mere data analysis. It serves as a cornerstone for the development of bespoke, impactful solutions across diverse sectors, as demonstrated in Bayanat's four main business segments.



As we start 2024, all four of our segments, namely - Smart Geospatial Solutions (SGS), Smart Operations Solutions (SOPS), Smart Space Solutions (SPAS), and Smart Mobility Solutions (SMOS) - are performing as per plan and continue to play their part in Bayanat's success story. This year, we will continue our policy of responsible and ethical development with active efforts towards sustainability.

SMART OPERATIONS SOLUTIONS (SOPS)

Bayanat is driving the revolution in how entities approach their operations, by providing customers the latest Al-powered innovative technological solutions which deliver both superior efficiency and efficacy. An example of this is our partnership with AIQ, a technology pioneer focused on driving Al-powered transformation across industries, to develop a ground-breaking software application that will optimize and automate the processes involved in moving drilling rigs. The Rig Move Optimization AI System by Bayanat, which has already completed a proof of concept, will revolutionize rig moves' complex logistics and operational challenges to increase efficiency, speed up processes and significantly reduce carbon emissions.

SMART GEOSPATIAL SOLUTIONS (SGS) & SMART SPACE SOLUTIONS (SPAS)

It fills us with pride when our customers tell us about the immense value, they have derived from our gIQ platform. At COP28 this year, alongside the UAE Space Agency, Bayanat officially launched the operational phase of its Geo-Spatial Intelligence Platform, gIQ and introduced our newest platform called AID, powered by AI and generative AI capabilities to support global disaster relief efforts.

Through partnerships with companies such as Yahsat and ICEYE, we have successfully introduced commercial satellite imaging services to the Middle East.

Mira Aerospace, our joint venture with UAVOS, has perched itself as a global leader in High Altitude Pseudo Satellite (HAPS) technology. HAPS technology represents a unique class of unmanned aerial vehicles, specifically designed for sustained, uninterrupted earth surface monitoring and provides stable telecommunications networks, without being affected by situations on the ground. This past year, Mira Aerospace showcased its technology on a global stage at COP28 and during the Dubai and Singapore Airshows. On display was the HAPS ability to maintain a fixed position for long-term monitoring of the Earth's surface and its engineering to remain airborne - all from the power of solar panels that allow for unlimited flight time.

We are proud to say that Bayanat has established itself as a leader in the new space economy. As we think about the future of space advancements, we see direct benefits between space infrastructure technology and improved geospatial data. We cannot understate how important our partnerships and developments are to the future of the company and

SMART MOBILITY SOLUTIONS (SMOS)

Our Smart Mobility Solutions (SMOS) division continues to be transformational in the smart mobility sector. This division was born out of our strategy to develop new products in-house that have vertical and horizontal integration capabilities to our existing capabilities with a strong base provided by the use of our gIQ platform and AI capabilities. After years of development, TXAI, the UAE's first autonomous ride-hailing service, currently sits at a fleet of 17 vehicles, including 3 ART's, 8 TXAI's and 6 Mini Robobuses. We also provide 15 charging stations as part of the comprehensive service offering. Our solution covers the entire value chain of the services including Infrastructure, Command Centre and Operations architecture, Operating policies and procedures and the Ride hailing app.

In collaboration with The Integrated Transport Centre (ITC) and the Department of Municipalities and Transport (DMT), it is the MENA region's first autonomous ride-hailing service with routes on Yas Island, Saadiyat Island and downtown Abu Dhabi. We have tripled the partners we work with on hardware such as cars and sensors and launched a digital twin model to monitor and control our fleet - a demonstration of our geospatial and Al capabilities working seamlessly together. The implementation of this

model has leapfrogged Abu Dhabi ahead on the list of advanced economies of the world with fully scalable and sustainable smart mobility services. This solution has potential across multiple areas beyond public transportation including industrial engineering, dangerous and hazardous operations and hi-tech manufacturing.

SUSTAINABILITY AND GROWTH-FOCUSED R&D

As our strategy outlines, we have delivered sustainable, long-term shareholder value through innovation, research, and development. Our goal was to leverage new opportunities and solidify Bayanat's leadership in the sustainability sector.

In the lead-up to 2023, we worked with OceanX and M42 on two major projects. These focused on integrating our platforms into marine observation and geospatial data cataloging. In 2023, we continued that partnership by announcing plans to develop a comprehensive map of the UAE's Ocean environment. This is critical in allowing fisheries to create environmentally friendly fishing tools and methods.

Complementing our project with OceanX and helping us better understand the world's oceans, Bayanat's ambassador, Commander Abhilash Tomy, completed the Golden Globe Race in May of 2023. By taking water samples from four oceans - including the Indian, South Pacific, North and South Atlantic oceans, Bayanat and its partners were able to study the presence of microplastics in the open seas, understanding the environmental impacts of this growing issue.

At COP28, we took the stage with our colleagues from G42 to showcase our 'Trillion Bees' campaign. This global movement raises awareness and drives behavior change to create a world where pollinators thrive, sustain healthy ecosystems, and secure the well-being of people and nature. Our technologies continue to provide the necessary technological solutions for a sustainable future.

WORKING CLOSELY WITH CUSTOMERS

Applying our analytics and AI to data generated by our customers, Bayanat will continue to empower and create a competitive advantage for our clients with the ability to make informed decisions, based on AI-powered insights and analysis.

Our work with strategic partners led to the launch of the new Emergency Location Transmitter (ELT) testing process in partnership with the UAE's National Search and Rescue Center. the General Civil Aviation Authority, and Etihad Airlines. It was a proud moment to see the UAE's national carrier being one of the first airlines to adopt Bayanat's platform, digitizing the ELT testing process. The groundbreaking advancement marks a significant milestone in enhanced safety protocols within the global aviation industry and strengthens our leadership in this sector.

We also partnered with Aerwins Technologies to unveil the Xturismo Hoverbike. This carbon fiber hoverbike enables access to hard-to-reach places and rough terrains, serving as an effective tool for search and rescue operations, disaster investigation, and geospatial mapping. It aims to deliver life-saving support in critical search and rescue operations.

As we look forward to 2024 and beyond, we remain dedicated to delivering practical and groundbreaking solutions. By partnering with expert companies, we will elevate our products and services, build strong industry relationships, and provide cutting-edge, Al-powered technological solutions to our customers.

CREATING A SPACETECH CHAMPION

Ending the year, we announced the proposed merger of Bayanat and Yahsat, forming SPACE42, an Al-powered space technology champion with a global reach.

Combining Bayanat's expertise in Al-powered geospatial solutions with Yahsat's status as the UAE's flagship satellite solutions provider, SPACE42 will provide an expanded scope of service offerings and vertical integration opportunities, enabling it to offer a differentiated value proposition, utilize economies of scale and improve profitability across the value chain.

Through this transformative combination, SPACE42 will benefit from rapidly evolving market dynamics to capture regional and international opportunities in geospatial and mobility solutions, satellite communications, sustainability initiatives and business intelligence. The future is bright for SPACE42, as it becomes a global SpaceTech champion.

IN SUMMARY


2023 was a transformative year for Bayanat as we furthered our influence on the international geospatial intelligence industry. The year was marked by key industry partnerships, collaboration with major organizations, knowledge exchange, growth, and expansion.

As we have moved into 2024, we are confident we can build on and exceed last year's achievements. The creation of SPACE42 will be a significant industry milestone, putting us firmly on the map as a global space technology leader. Combining the best of both worlds from Bayanat and Yahsat will increase efficiencies, capture new markets, and add cutting-edge services to our portfolio. But most importantly, our priority will be to explore how we can use technology to make it a force for good. Specifically, how we can help navigate the world's challenges and positively impact the environment and society at large.

I want to take this opportunity to thank our Board of Directors, the Management Team, and all our employees, now numbering over 300, for their expertise and hard work, which enabled Bayanat to deliver such positive results. We would also like to thank our customers and partners for their continued trust in Bayanat.

Finally, I thank you, our shareholders, for your support and belief in us - together, we will take Bayanat to even greater heights in 2024 and beyond.

Hasan Al Hosani Managing Director



2. FINANCIAL REPORT

- 2.1 GENERAL CONTEXT FOR 2023
- 2.2 REVENUES
- 2.3 GROSS PROFIT
- 2.4 EBITDA
- 2.5 NET INCOME
- 2.6 BALANCE SHEET AND CASH
- 2.7 CORPORATE GOVERNANCE REPORT

GENERAL CONTEXT FOR 2023

In 2023, the MENA region's favorable economic conditions laid the foundations for regional governments to continue investing in macro strategies aimed at infrastructure and technology development. The UAE economy continued to expand in 2023, with a 3-year CAGR of 5.5% in gross domestic product (GDP) recorded from 2020 to 2023.

Many of those investments were focused on the AI sector. As a result, the MENA region is experiencing a remarkable surge in the size of the AI market. The market is estimated to be AED 63 billion, with a forecasted 41% CAGR over 2023–2028. Supported by the recently adopted 'National Strategy for Artificial Intelligence 2031,' the UAE continues to embrace AI's transformational potential, aiming to position the country at the forefront of AI innovation.

Following Bayanat's successful listing in 2022, G42 remains a majority shareholder, providing Bayanat with access to G42's expansive network of AI-specialized portfolio companies.

In 2023, we created the Smart Space Solutions vertical business line, focusing on strategic commercial business opportunities. Pivoting our focus drove new capabilities, products, and services and strong growth across our business. In partnership with the UAE Space Agency, we announced during COP28 the launch of the operational phase of the two entities' Geo-Spatial Analytics Platform.

As a further milestone in our growth trajectory, we announced, on 19 December 2023, a proposed merger with Al Yah Satellite Company P.J.S.C (Yahsat), the UAE's leading satellite operator. The merger is set to create a MENA region-based Al-powered space technology champion. The new consolidated organization will be vertically integrated and optimally positioned to capture regional and international opportunities in geospatial and mobility solutions, satellite communications, and business intelligence.

With a strengthened financial position, enhanced Al-powered technological capabilities, and a diversified product portfolio, the merger will establish a platform for transformative technologies to enable space-based services with significant impact on societies and economies. Benefits from considerable revenue synergies and economies of scale will position the merged organization for innovation and profitable growth.



REVENUES

The diversified activities portfolio enabled it to balance cyclical effects and maintain continuous revenue growth.

Our total revenues increased 47% year over year to AED 1,160 million in 2023, maintaining a considerable growth trend over the past years. With revenues growing at a compound annual growth rate of 67% from 2020 to 2023, we continued to enhance our AI capabilities, improve product and service offerings, and extract synergies across the G42 ecosystem.

Strong top-line performance reflected our continued transformation from a niche mapping specialist into a diversified technology business with industry-leading expertise in AI-powered geo-intelligence, data analytics, and innovative operations solutions for a diverse customer base.

The Smart Operations Solutions (SOPS) segment's revenues showed strong growth of 91% YoY to reach AED 558 million, comprising 48% of our consolidated revenues (vs. 37% in 2022). The growth was driven by a growing customer base and a strong increase in the data we were able to draw upon to address customers' various operational requirements.

The Smart Geospatial Solutions (SGS) segment generated 22% YoY higher revenues to reach AED 324 million, which accounted for 28% of our company's consolidated topline

(vs. 34% in 2022).

The Smart Mobility Solutions (SMOS) segment generated revenues of AED 101 million, which accounted for 9% (vs. 29% in 2022) of our consolidated top-line. This shift in revenue contribution reflects the move of the project into the maintenance and support phase in 2023. However, we continue to work on developing the next phase of smart mobility services with potential to enhance revenue

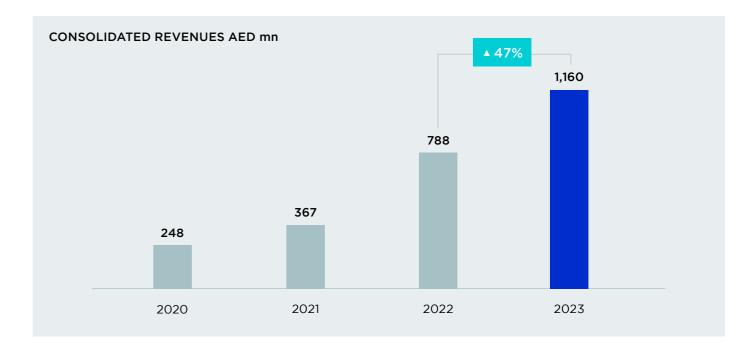
The Smart Space Solutions (SPAS), our newest segment, generated AED 177 million in revenues, which accounted for 15% of the consolidated topline.

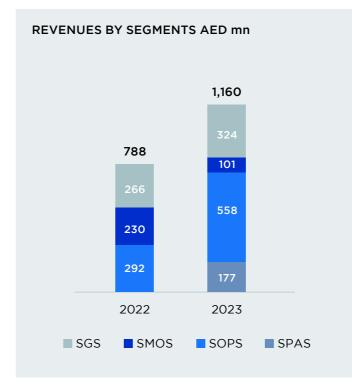
and margins further.

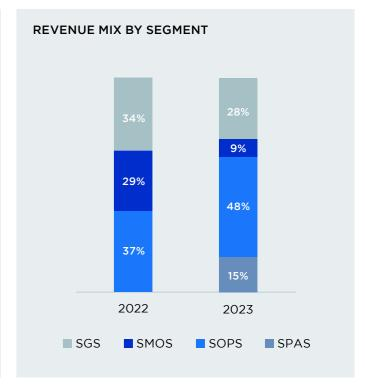












GROSS PROFIT

Our gross profit grew 11% YoY to reach AED 355 million in 2023. This evolution was attributable to the increased size of the average customer contract. Simultaneously, we moved from a project-based model to a product-based approach, a strategy that will ensure improved quality, execution, and delivery, as well as deeper customer relations.

The SOPS business's gross profit increased Year over Year to AED 55 million; however, the segment's gross margin fell 2.6pp Year over Year to 9.9%, reflecting a lower margin of large contracts executed last year amid higher subcontract costs.

The SGS segment generated a gross profit of AED 146 million, which accounted for 41% of our consolidated topline in 2023 (vs. 61% in 2022).

Revenue reduction and the transition to completion of the projects in SMOS segment activities resulted in a 90% Year-over-Year decrease in the segment's gross profit to AED 8 million.

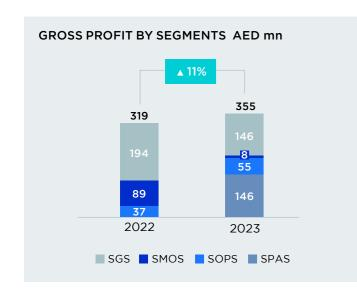
This was balanced by the new SPAS segment, which delivered AED 146 million gross profit.

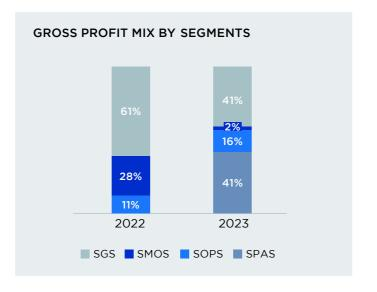


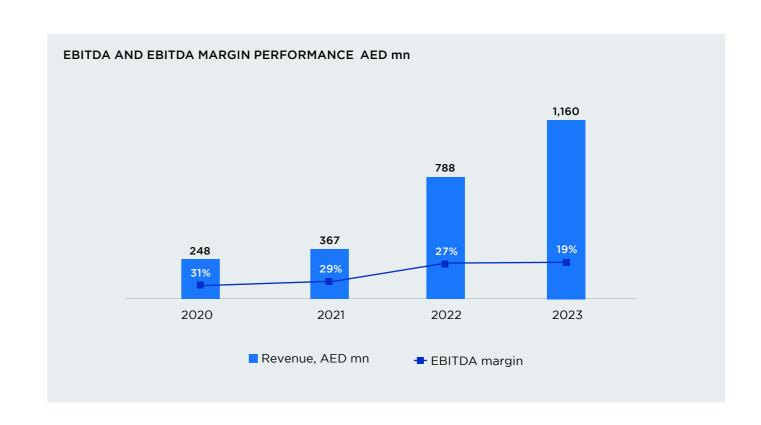
EBITDA

Our EBITDA reached AED 220 million. Indirect costs remained under control and outperformed industry benchmarks. At the same time, we invested in talent acquisition, R&D implementation of a product strategy, and new organizational processes.









NET INCOME

Our net income grew 15% YoY to reach AED 232 million.

Net income includes AED 25 million net finance income (vs. AED 1 million net finance cost in 2022) from our investment proceeds. Our investments are always Shari'a compliant.





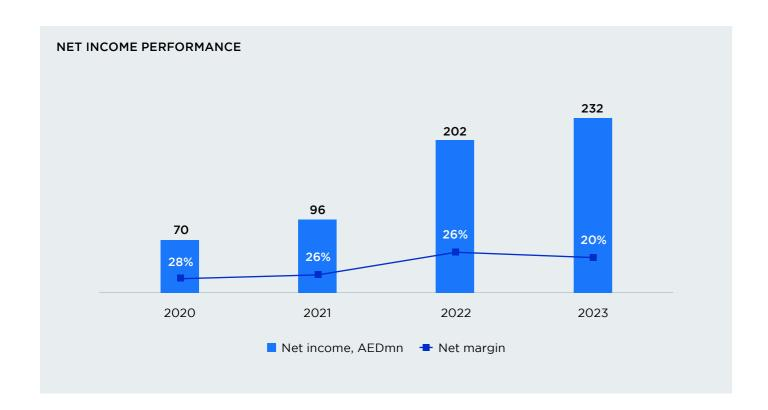
BALANCE SHEET AND CASH

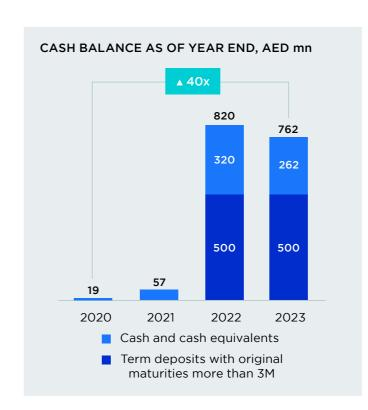
We had a robust cash position of AED 762 million.

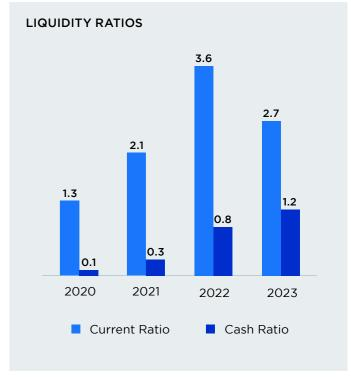
Our strong cash generation and liquidity position enabled us to operate without external debt financing. During the year, we fully repaid AED 58 million of loans from related parties. We are now debt-free, which, combined with a strong cash position, provides the company with strong leverage for future organic and inorganic growth.

Trade and other payables amounted to AED 613 million (vs. AED 311 million as of the end of 2022) in line with increased operations.





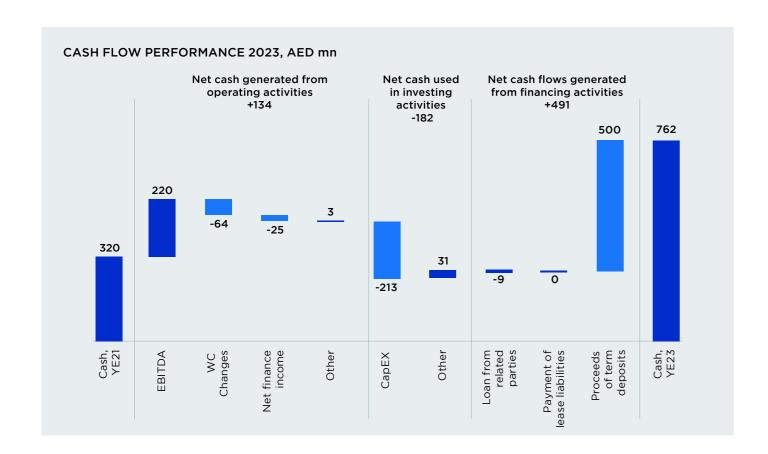




We generated net cash flow from operating activities of 134 million in 2023, compared with AED 108 million in 2022. Solid operating cash flow generation came on the back of robust EBITDA and net income dynamics in 2023.

We invested strongly in our future with capital expenditures reaching AED 213 million. These capital expenditures were mainly oriented toward initial Smart Space Solutions (SPAS) segment investments.

Net cash from financing activities was driven by the migration of the 2022 IPO proceeds toward Islamic investments, in line with our Shari'a compliance.





CORPORATE GOVERNANCE REPORT

BOARD OF DIRECTORS

The Board of Directors of Bayanat AI PLC ("Bayanat" or the "Company") provides strategic leadership and oversees the performance of the Company. The Board of Directors of the Company is composed of five (5) members, majority of whom are independent, non-executive members.

HE Tareq Al Hosani

Chairman Independent / Non-Executive

Mr. Xiaoping Zhang

Vice-Chairman Non-Executive

HE Ahmed Al Kuttab

Member Independent / Non-Executive

Mr. Hasan Al Hosani Managing Director

Ms. Elham Al Qasim Member Independent / Non-Executive

EXECUTIVE MANAGEMENT

The executive management of the Company oversees the day-to-day operations of the Company.

Mr. Hasan Al Hosani Managing Director

Mr. Abdulla Al Shamsi Chief Operating Officer

Mr. Fan Zhu

Chief Technology Officer

Mr. Renyl Rauf

Chief Financial Officer

Mr. Ahmed Hadeed

General Counsel

ORGANIZATIONAL STRUCTURE

The Board of Directors sets the strategic mandate with operational, financial, and sustainability goals relayed to management. The Executive Management team manages the achievement of these goals and the day-to-day operations. In executing the goals, the Executive Management team is supported by several corporate functions and local management and their teams.

CORPORATE GOVERNANCE FRAMEWORK

The Company is a public company limited by shares incorporated in the Abu Dhabi Global Market (ADGM) and subject to the Abu Dhabi Global Market Companies Regulations 2020 (as amended) ("Companies Regulations") and other applicable laws and regulations in the ADGM. The Company is committed to the principles of good corporate

governance. The Board of Directors believes that good corporate governance practices align the interests of all stakeholders by having structures in place that ensure the business is managed with integrity and efficiency, thereby maximizing the profitability and long-term value creation of the Company for all stakeholders. This Corporate Governance Report is intended to provide an overview of the Company's corporate governance framework for the year ended 31 December 2023.

The Company designed its corporate governance structure in compliance with its Articles of Association, the Abu Dhabi Securities Exchange ("ADX") Listing Rules, the Companies Regulations, and other applicable laws, rules and regulations and international best practices (collectively

"Governance Rules"). The corporate governance framework identifies the responsibilities of the Board of Directors, individual Directors, Committees of the Board, Executive Management, and the organization's support and control functions.

THE BOARD OF DIRECTORS

The Company's governance framework is supervised by the Board of Directors. The Board of Directors is collectively responsible for the Company's management and strategy. The tasks, responsibilities and procedures of the Board are set out in the Articles of Association, the Companies Regulations and the Board of Directors

Charter. The Board has delegated the operational management of the business to the Executive Management, apart from certain reserved matters.

Majority of the members of the Board of Directors are independent, non-executive Directors in compliance with the Governance Rules. The appointment, retirement and re-election is governed by the Articles of Association of the Company and the Governance Rules.

BOARD COMMITTEES

The Board of Directors has established two (2) Board level committees – Audit and Risk Committee and Nomination and Remuneration Committee.

Audit and Risk Committee The Audit and Risk Committee assists the Board in discharging its responsibilities relating to financial reporting, external and internal audits and controls, including reviewing and monitoring the integrity of our financial statements, reviewing and monitoring the extent of the non-audit work undertaken by external auditors, advising on the appointment of external auditors, overseeing the relationship with our external auditors, reviewing the effectiveness of the external audit process, and reviewing the effectiveness of our internal control review function. The ultimate responsibility for reviewing and approving the annual report and accounts remains with the Board. The Audit and Risk Committee will give due consideration to the applicable laws and regulations of

the UAE, the ADGM, the SCA and the ADX.

The Nomination and Remuneration

Nomination and Remuneration Committee

Committee assists the Board of Directors in setting and overseeing the nomination and remuneration policies in respect of the Board, any committees of the Board and senior management. In such capacity, it is responsible for evaluating the hiring of the Company's Executive Management, evaluating the balance of skills, knowledge and experience of the Board and committees of the Board and, in particular, monitoring the independent status of the independent Directors. It is also responsible for periodically reviewing the Board's structure and identifying, where relevant, potential independent candidates to be appointed as Directors or committee members as the need may arise. In addition, the Nomination and Remuneration Committee assists the Board in determining its responsibilities in relation to remuneration, including making recommendations to the Board on the Company's policy on executive remuneration, setting the over-arching principles, parameters and governance framework of our remuneration policy and determining the individual remuneration and benefits package of the Executive Management.

RELATED PARTY TRANSACTIONS IN 2023

The Company did not enter into any new related party transactions for the year ended 31 December 2023, apart from related party transactions already disclosed in the financial statements of the Company.

VIOLATIONS COMMITTED BY THE COMPANY DURING 2023

The Company did not commit any violations with respect to the Governance Rules and other applicable regulations for the year ended 31 December 2023

CONFLICTS OF INTEREST

The Governance Rules and the Company's compliance policies require its employees and directors to disclose any conflicts of interest that may be actual, perceived or potential. The Company has developed a series of procedures for compliance with laws and internal policies regarding conflicts of interest management and mitigation. year ended 31 December 2023 internal policies regarding conflicts of interest management and mitigation.

COMPANY POLICIES

In addition to the Governance Rules, the Company has supplemented its internal governance and compliance framework by adopting a number of internal policies and procedures that cover anti-bribery and corruption, anti-money laundering, conflict of interest, insider trading, ethics and compliance, sanctions and trade, and whistle-blowing and non-retaliation.

EMIRATISATION

The Company's group increased its Emiratisation rate from %30.26 in 2022 to %32.58 in 2023.

SHAREHOLDERS

The following table shows the shareholders whose ownership exceeds 5% of the Company's capital as on 31 December 2023:


Name of Shareholder	% of Capital
Group 42 Holding LTD	77%
International Tech Group - Sole Proprietorship LLC	15%

EXTERNAL AUDITOR

The following table shows the services provided by the external auditor during 2023 and the fees charged for these services:

Name of Audit Firm	Deloitte & Touche (M.E.)
Number of Years as Auditor for the Company	3
Fees for the financial year ended 31 December 2023	AED 570,000





3. SUSTAINABILITY AND ESG

- **3.1 BAYANAT AT COP28**
- **3.2 RAISING SOCIAL AWARENESS**
- **3.3 SUSTAINABLE SOLUTIONS AND TECHNOLOGIES**
- **3.4 INITIATIVES FOR SOCIAL GOOD**
- **3.5 DIVERSITY AND EQUAL OPPORTUNITY**
- **3.6 TRAINING AND DEVELOPMENT**
- **3.7 GOVERNANCE**



Bayanat is fully committed to addressing global challenges, including climate change, social inequality, and ethical governance. We are dedicated to creating value for our stakeholders through innovative sustainability technologies, collaborative partnerships, and responsible governance practices, all while positively impacting the planet and society.

Our approach encompasses pursuing eco-friendly solutions and actively participating in initiatives that enhance sustainability awareness. This commitment is aligned with key frameworks like the UAE's Net Zero 2050 Strategy and the United Nations' Sustainable Development Goals. Beyond environmental efforts, our dedication to social responsibility is integral to our company culture.

We promote diversity, equity, and inclusion within our workforce and extend our reach to positively impact local communities through various initiatives serving the public good.



BAYANAT AT COP28

During the annual United Nations Climate Change Conference, COP28, hosted in Dubai, Bayanat positioned itself as a beacon of innovation and leadership in sustainable development.

We marked our participation by launching our cutting-edge predictive geospatial intelligence capabilities, gIQ, and AID platforms. These platforms leverage space data and AI technologies to address global climate and environmental challenges. Their development reinforces our confidence in technology's power as a critical tool for environmental monitoring and preservation.

We also supported the Trillion Bees campaign in collaboration with our colleagues from G42. This science-led movement aims to reverse the alarming decline of bee and pollinator populations, with Bayanat providing
Al-enhanced geospatial analytics to bolster conservation efforts.
Through this campaign, we aspire to inspire collective action towards re-establishing the equilibrium of nature.

We also became a thought leader by sharing insights in the panel discussion "Could Data Save Our Oceans?" and co-organized "Hack4Climate: Space for Sustainability" with the UAE Space Agency. The Hackathon attracted more than 50 experts, programmers, and researchers and incubated nine innovative solutions addressing various climate challenges, including water pollution, forest fires, flood monitoring, and vegetation management.

During COP28, we formed strategic partnerships with key stakeholders, including the UAE Space Agency, Ministry of Education, Ministry of Climate Change and Environment, Etihad Airways, and the UAE's National Search and Rescue Center. These collaborations leverage our analytical and artificial intelligence expertise across vital areas such as sustainability, aviation, and crisis and disaster response. We champion a unified approach among

different sectors to achieve a

sustainable and resilient future.



RAISING SOCIAL AWARENESS

In our unwavering journey towards achieving a sustainable future, we spearheaded several initiatives to raise social awareness about sustainability. We were involved in notable events, including the Golden Globe Race, Ocean Globe Race, Row Abu Dhabi, and swim62ae. We employed geospatial solutions and Al-driven models to enable precise navigation, real-time data analysis, and prediction capabilities to safeguard competitors. More importantly, we aspire to promote environmental sustainability and increase water safety awareness through these initiatives.



SUSTAINABLE SOLUTIONS AND TECHNOLOGIES

As a global leader in geospatial and artificial intelligence, we are committed to using our technology as a catalyst for sustainable advancement. Our premier gIQ platform exemplifies this ethos, leveraging synergies between big data, data science, and space technologies to forge practical solutions to tackle sustainability challenges. Beyond gIQ, our commitment to sustainability is woven into the very fabric of our operations, guiding our efforts to deliver sustainable technologies and solutions across a broad spectrum of sectors, including mobility, energy, marine, and space.

Mobility:

To enhance transportation sustainability, Bayanat has forged strategic partnerships with key public-sector entities, including the ITC and the Department of Municipalities and Transport. We are also promoting electric vehicle adoption, having already established 15 charging stations as part of our pioneering efforts to develop a robust EV infrastructure.

Energy:

Working with energy-sector partners, such as ANDOC and AIQ, Bayanat provides an innovative Rig Move AI System that automates the scheduling process and offers real-time updates on rig logistics. A notable aspect of the system is its emphasis on minimizing the distance rigs need to travel between sites, a strategy expected to substantially lower carbon emissions across the rig fleet.

Marine:

In 2023, Bayanat embarked on an important collaboration with the Environment Agency—Abu Dhabi (EAD), OceanX, and M42. This partnership aims to gather data related to fisheries and biodiversity, enhance marine exploration, and bolster marine conservation by employing advanced marine research technologies aboard vessels.

Space:

Bayanat's joint venture with UAVOS, Mira Aerospace, establishes our prominence as a global leader in High-Altitude Pseudo-Satellite (HAPS) technology. Unlike conventional satellites, HAPS offers unique advantages such as using solar power, reducing energy requirements during operation, and lessening space debris. Additionally, HAPS technology contributes to the sustainability agenda by monitoring environmental changes and substituting ground-based communication infrastructure.








TRAINING AND DEVELOPMENT

We recognize employee training and development as pivotal for organizational growth and employee satisfaction. In 2023, our employees collectively completed 3,112 hours of training, combining online training programs through Coursera with themed sessions through our partners. These programs are designed to arm our employees with vital skills for personal and professional growth, improve job performance, and increase job satisfaction.





GOVERNANCE

In today's dynamic business landscape, governance and compliance are paramount to ensuring organizational sustainability and fostering stakeholder trust. We are deeply committed to upholding the highest standards of corporate governance and ensuring business continuity amidst various challenges and opportunities.

- ISO 9001:2015: Quality
 Management System Certification ensuring consistent delivery of high-quality products and services.
- ISO 45001:2018: Occupational Health and Safety Management System Certification demonstrating our commitment to employee health and safety.
- ISO 14001:2015: Environmental Management System Certification showcasing our dedication to sustainable environmental practices.
- ISO 22301:2019: Business
 Continuity Management System
 Certification highlights our
 resilience in disruptions.

- NSEMA 7000: We were the first private company to obtain this certification, reflecting our exceptional commitment to national security and emergency management standards.
- Enterprise Risk Management: We implement robust risk management processes to identify, assess, and mitigate potential risks.
- Code of Conduct Policy: We have developed guidelines that outline the ethical behavior and professional conduct we expect from all employees.
- Anti-Bribery and Corruption Policy: We have implemented measures to promote integrity across our business areas and prevent bribery and corruption.
- Conflict of Interest Policy: We have initiated protocols to manage and disclose potential conflicts of interest while maintaining transparency and fairness.
- Ethics and Compliance Policy: We have developed a framework of principles and standards that we expect for ethical behavior and regulatory compliance within the organization.



4. CONSOLIDATED FINANCIAL STATEMENTS

- **4.1 DIRECTORS' REPORT**
- **4.2 INDEPENDENT AUDITORS' REPORT**
- 4.3 CONSOLIDATED STATEMENT OF FINANCIAL POSITION
- 4.4 CONSOLIDATED STATEMENT OF PROFIT OR LOSS AND OTHER COMPREHENSIVE INCOME
- 4.5 CONSOLIDATED STATEMENT OF CHANGES IN EQUITY
- **4.6 CONSOLIDATED STATEMENT OF CASH FLOWS**
- 4.7 NOTES TO THE CONSOLIDATED FINANCIAL STATEMENTS

Chairman

4.1 DIRECTORS' REPORT

The Directors have the pleasure in submitting their report, together with the audited consolidated financial statements of Bayanat AI PLC (the "Company") and its subsidiaries (the "Group") for the year ended 31 December 2023.

PRINCIPAL ACTIVITIES

The principal activity of the Company is to act as a holding company for the entities within the Group. The principal activities of the subsidiaries are data classification & analysis services, technological projects management, innovation & artificial intelligence research & consultancies, data collection from one or more sources, data storing and recovering, computer devices and equipment domain consultancy, air photography, survey planning, air photography and information management systems engineering consultancy, work measurement and space, information technology network services, marine survey engineering consultancy, maps and drawings copying services, typing and documents photocopying services, computer systems and software designing, geographical maps drawing, book publication, maps and atlas printing, onshore and offshore oil and gas fields and facilities services, unmanned aerial vehicle (drone) services and research and experimental development on natural sciences and engineering, proprietary investments, airplanes manufacturing and aircrafts parts and accessories manufacturing.

RESULTS

Revenue and profit for the year ended 31 December 2023 amounted to AED 1,159,600,017 (2022: AED 788,344,956) and AED 232,378,864 (2022: AED 202,292,344), respectively. The movement in retained earnings for the year is as follows:

	AED
At 1 January 2023	236,360,943
Total comprehensive income for the year	232,378,864
Increase in statutory reserve of subsidiaries	(20,630,805)
Waiver of interest payable to a related party	946,690
At 31 December 2023	449,055,692

DIRECTORS

The Board of Directors of the Group has been formed on 10 November 2022.

The Directors of the Group are as follows:

H.E. Tareg Abdul Raheem Al Hosani

Mr. Xiaoping Zhang	Vice-Chairman
H.E. Ahmed Tamim Hisham Al k	Kuttab Member
Mrs. Elham Abdulghafoor Alqas	sim Member
Mr. Waheed Hassan Alzaaki	Member
	(effective till 25 August 2023)
Mr. Hasan Ahmed Al Hosani	Member

(effective since 25 August 2023)

So far as the Directors are aware, there is no relevant audit information of which the Company's auditor is unaware and they have taken all the steps that they ought to have taken as Directors in order to make ourselves aware of any relevant audit information and to establish that the Company's auditor are aware of that information.

RELEASE

The Directors release the management and the external auditor from any liability in connection with their duties for the year ended 31 December 2023.

AUDITORS

Deloitte & Touche (M.E.) LLP have expressed their willingness to be re-appointed as external auditor of the Group for the year ending 31 December 2024.

On behalf of the Board



H.E. TAREQ ABDUL RAHEEM AL HOSANI Chairman

4!

4.2 INDEPENDENT AUDITORS' REPORT

TO THE SHAREHOLDERS OF BAYANAT AI PLC

REPORT ON THE AUDIT OF THE CONSOLIDATED FINANCIAL STATEMENTS

OPINION

We have audited the consolidated financial statements of Bayanat AI PLC (the "Company"), and its subsidiaries (together "the Group") which comprise the consolidated statement of financial position as at 31 December 2023, and the consolidated statement of profit or loss and other comprehensive income, consolidated statement of changes in equity and consolidated statement of cash flows for the year, and notes to the consolidated financial statements, including material accounting policy information.

In our opinion, the accompanying consolidated financial statements present fairly, in all material respects, the consolidated financial position of the Group as at 31 December 2023, and its consolidated financial performance and its consolidated cash flows for the year then ended in accordance with International Financial Reporting Standards (IFRS Accounting Standards) (IFRSs).

BASIS FOR OPINION

We conducted our audit in accordance with International Standards on Auditing (ISAs). Our responsibilities under those standards are further described in the Auditor's Responsibilities for the Audit of the consolidated financial statements section of our report. We are independent of the Group in accordance with the International Ethics Standards Board for Accountants' Code of Ethics for Professional Accountants (IESBA Code) together with the other ethical requirements that are relevant to our audit of the Group's consolidated financial statements in the United Arab Emirates and we have fulfilled our other ethical responsibilities. We believe that the audit evidence we have obtained is sufficient and appropriate to provide a basis for our opinion.

KEY AUDIT MATTER

Key audit matters are those matters that, in our professional judgement, were of most significance in our audit of the consolidated financial statements of the current year. We have communicated the key audit matter to the Audit Committee, but it is not a comprehensive reflection of all matters that were identified by our audit and that were discussed with the Audit Committee. We have described the key audit matter we identified and have included a summary of the audit procedures we performed to address this matter.

The key audit matter was addressed in the context of our audit of the consolidated financial statements as a whole, and in forming our opinion thereon, and we do not provide a separate opinion on this matter.

BAYANAT

Revenue Recognition

The Group earned revenue of AED 1,159,600,017 during the year ended 31 December 2023 (2022: AED 788,344,956).

Revenue from contracts with customers is recognized when control over goods and services is transferred to a customer. The Group's contracts with customers include various performance obligations. Revenue from certaincontracts is recognized over time whilst revenue from other contracts is recognized at a point in time. In addition, the Group has recognized revenue for contracts awarded which are in the process of being finalized at the reporting date.

The determination of revenue to be recognized requires management to apply significant judgements and make significant estimates. These include, in relation to contracts which were only partially fulfilled at the reporting date, determining the percentage of performance obligations completed at this date, and determining whether contracts awarded which are in the process of being finalized were contracts with customers as defined in IFRSs.

The nature of these judgements results in them being susceptible to management override and increases the risk of revenue being recognised in an incorrect period.

Given the magnitude of the amount and inherent risk of misstatement of revenue, we consider revenue recognition to be a key audit

Refer to the following notes for more details relevant to revenue:

- note 3 for the accounting policy;
- note 4 for critical accounting judgements and key sources of estimation uncertainty; and
- note 18 for details of the amounts and types of revenue recognized during the year

We performed the following procedures in relation to revenue recognition:

- We obtained an understanding of the revenue business process flow and performed walkthroughs to understand the key processes and identify key controls;
- We assessed the key controls over revenue to determine if they had been designed and implemented appropriately and tested these controls to determine if they were operating effectively;
- We performed substantive testing of selected samples of revenue transactions recorded during the year by reviewing relevant agreements, invoices, customer acceptance certificates, and determined that transactions were recorded in accordance with the substance of the relevant agreements;
- For material contracts identified, we have reviewed the contract terms and verified assumptions made in determining the amount of revenue to be recognised, including consideration of discounts, performance penalties and other cost implications of the contract;
- For material contracts with multiple performance obligations identified, we have reviewed management's assessment of distinct performance obligations in the contract and the allocation of the total contract price to each performance obligation.
- For revenue recognised based on contracts awarded which are in the process of being finalized, we have selected samples and inspected customer acceptance certificates and other related supporting documentation to determine the amount of revenue recognized.
- We reviewed management's assessment of contracts awarded which are in the process of being finalised to determine if these met the definition of contracts with customers as defined in IFRSs:
- We performed analytical procedures by comparing the gross margins for the different types of revenue streams to the prior year. If we identified an unexpected margin, we carried out more focused testing on these revenue streams;
- We performed procedures to assess whether the revenue recognition criteria adopted by the Group is appropriate and is in accordance with the Group accounting policies and the requirements of IFRSs; and
- We assessed the disclosure in the consolidated financial statements relating to revenue recognition against the requirements of IFRSs.

OTHER INFORMATION

Management is responsible for the other information. The other information comprises the Directors' Report which we obtained prior to the date of the audit report. The other information does not include the consolidated financial statements and our auditor's report thereon.

Our opinion on the consolidated financial statements does not cover the other information and we do not express any form of assurance conclusion thereon.

In connection with our audit of the consolidated financial statements, our responsibility is to read the other information and, in doing so, consider whether the other information is materially inconsistent with the consolidated financial statements or our knowledge obtained in the audit or otherwise appears to be materially misstated.

If, based on the work we have performed on the other information that we obtained prior to the date of this auditor's report, we conclude that there is a material misstatement of this other information, we are required to report that fact. We have nothing to report in this regard.

RESPONSIBILITIES OF MANAGEMENT AND THOSE CHARGED WITH GOVERNANCE FOR THE CONSOLIDATED FINANCIAL STATEMENTS

Management is responsible for the preparation and fair presentation of the consolidated financial statements in accordance with IFRSs and their presentation in accordance with the applicable provisions of the articles of association of the Company and Abu Dhabi Global Market ("ADGM") Companies Regulations 2020, Companies Regulations (International Accounting Standards) Rules 2015, and for such internal control as management determines is necessary to enable the preparation of consolidated financial statements that are free from material misstatement, whether due to fraud or error.

In preparing the consolidated financial statements, management is responsible for assessing the Group's ability to continue as a going concern, disclosing, as applicable, matters related to going concern and using the going concern basis of accounting unless management either intends to liquidate the Group or to cease operations, or has no realistic alternative but to do so.

Those charged with governance are responsible for overseeing the Group's financial reporting process.

AUDITOR'S RESPONSIBILITIES FOR THE AUDIT OF THE CONSOLIDATED FINANCIAL STATEMENTS

Our objectives are to obtain reasonable assurance about whether the consolidated financial statements as a whole are free from material misstatement. whether due to fraud or error, and to issue an auditor's report that includes our opinion. Reasonable assurance is a high level of assurance, but is not a guarantee that an audit conducted in accordance with ISAs will always detect a material misstatement when it exists. Misstatements can arise from fraud or error and are considered material if, individually or taken together, they could reasonably be expected to influence the economic decisions of users taken based on these consolidated financial statements.

As part of an audit in accordance with ISAs, we exercise professional judgement and maintain professional skepticism throughout the audit. We

- Identify and assess the risks of material misstatement of the consolidated financial statements, whether due to fraud or error, design and perform audit procedures responsive to those risk, and obtain audit evidence that is sufficient and appropriate to provide a basis for our opinion. The risk of not detecting a material misstatement resulting from fraud is higher than the one resulting from error, as fraud may involve collusion, forgery, intentional omission, misrepresentations, or the override of internal control.
- Obtain an understanding of internal control relevant to the audit in order to design audit procedures that are appropriate in the circumstances, but not for expressing an opinion on the effectiveness of the internal control.
- Evaluate the appropriateness of accounting policies used and the reasonableness of accounting estimates and related disclosures made by management.
- Conclude on the appropriateness of management's use of the going concern basis of accounting and based on the audit evidence obtained, whether a material uncertainty exists related to events or conditions that may cast significant doubt on the Group's ability to continue as a going concern. If we conclude that a

material uncertainty exists, we are required to draw attention in our auditor's report to the related disclosures in the consolidated financial statements or, if such disclosures are inadequate, to modify our opinion. Our conclusions are based on the audit evidence obtained up to the date of our auditor's report. However, future events or conditions may cause the Group to cease to continue as a going concern.

- Evaluate the overall presentation, structure and content of the consolidated financial statements, including the disclosures, and whether the consolidated financial statements represent the underlying transactions and events in a manner that achieves fair presentation.
- Obtain sufficient appropriate audit evidence regarding the financial information of the entities or business activities within the Group to express an opinion on the consolidated financial statements. We are responsible for the direction, supervision and performance of the group audit. We remain solely responsible for our audit opinion.

We communicate with those charged with governance regarding, among other matters, the planned scope and timing of the audit and significant audit findings, including any significant deficiencies in internal control that we identify during our audit.

We also provide those charged with governance with a statement that we have complied with relevant ethical requirements regarding independence, and to communicate with them all relationships and other matters that may reasonably be thought to bear on our independence, and where applicable, related safeguards.

From the matters communicated with those charged with governance, we determine those matters that were of most significance in the audit of the consolidated financial statements of the current period and are therefore the key audit matters. We describe these matters in our auditors' report unless law or regulation precludes public disclosure about the matter or when, in extremely rare circumstances, we determine that a matter should not be communicated in our report because the adverse consequences of doing so would reasonably be expected to outweigh the public interest benefits of such communication.

REPORT ON OTHER LEGAL AND REGULATORY REQUIREMENTS

Further, as required by the provisions of the Abu Dhabi Global Market ("ADGM") Companies Regulations 2020 and Companies Regulations (International Accounting Standards) Rules 2015, we report that:

- the consolidated financial statements of the Group have been prepared in accordance with the requirements of the said Rules and Regulations;
- adequate accounting records have been kept by the Group; and
- the Group's consolidated financial statements are in agreement with the accounting records

Deloitte & Touche (M.E.) LLP

MONAH ADNAN ABOU ZAKI

Partner

7 February 2024 Abu Dhabi United Arab Emirates

4.3 CONSOLIDATED

FINANCIAL POSITION

STATEMENT OF

CONSOLIDATED STATEMENT OF FINANCIAL POSITION AS AT 31 DECEMBER 2023

ASSETS	Notes	2023 AED	2022 AED
Non-current assets			
Property and equipment	5	220,573,948	21,181,045
Intangible assets	6	1,683,815	1,357,344
Right-of-use assets	7	2,433,085	-
Total non-current assets		224,690,848	22,538,389
Current assets			
Contract assets	9	662,915,894	272,269,545
Trade and other receivables	11	20,688,617	3,599,492
Due from related parties	12	282,203,291	348,270,556
Contract costs	10	4,646,098	539,650
Refundable deposits	8	24,828,420	24,828,420
Cash and bank balances	13	762,061,455	819,518,920
Total current assets		1,757,343,775	1,469,026,583
Total assets		1,982,034,623	1,491,564,972
EQUITY			
Share capital	14	257,142,857	257,142,857
Share premium	14	566,808,172	566,808,172
Other reserves		42,000,483	21,369,678
Retained earnings		449,055,692	236,360,943
Total equity		1,315,007,204	1,081,681,650
LIABILITIES			
Non-current liability			
Employees' end of service benefits	16	7,891,196	5,693,215
Lease liabilities	7	994,060	-
Trade and other payables	17	6,685,617	-
Total non-current liability		15,570,873	5,693,215
Current liability			
Trade and other payables	17	612,544,836	310,836,500
Due to related parties	12	37,685,283	34,270,193
Lease liabilities	7	1,226,427	-
Loan from related parties	12	-	59,083,414
Total current liabilities		651,456,546	404,190,107
Total liabilities		667,027,419	409,883,322
Total equity and liabilities		1,982,034,623	1,491,564,972







4.4 CONSOLIDATED STATEMENT OF PROFIT OR LOSS AND OTHER COMPREHENSIVE INCOME

CONSOLIDATED STATEMENT OF PROFIT OR LOSS AND OTHER COMPREHENSIVE INCOME FOR THE YEAR ENDED 31 DECEMBER 2023

	Notes	2023 AED	2022 AED
Revenue	18	1,159,600,017	788,344,956
Direct costs	19	(804,380,255)	(468,891,587)
		7 010 700	740 457 700
Gross profit		355,219,762	319,453,369
General and administrative expenses	20	(149,375,155)	(81,030,621)
Impairment losses on financial assets and contract assets	9,11,12	429,286	(38,024,727)
Finance expenses	21	(3,941,249)	(3,164,067)
Finance income	21	13,085,741	4,401,042
	13	16,214,838	-
Other income		745,641	657,348
Profit for the year	22	232,378,864	202,292,344
Other comprehensive income for the year		-	-
Total comprehensive income for the year		232,378,864	202,292,344
	:		
Earnings per share	26	0.09	0.10

4.5 CONSOLIDATED STATEMENT OF CHANGES IN EQUITY

CONSOLIDATED STATEMENT OF CHANGES IN EQUITY FOR THE YEAR ENDED 31 DECEMBER 2023

	Share capital AED	Shareholders' Current account AED	Share premium AED	Additional capital AED	Other reserves AED	Retained earnings AED	Total equity AED
At 1 January 2022	3,000,000	-	-	197,000,000	1,500,000	53,938,277	255,438,277
Total comprehensive income for the year	-	-	-	-	-	202,292,344	202,292,344
Increase in share capital (Note 15)	197,000,000	-	-	(197,000,000)	-	-	-
Increase in statutory reserve of a subsidiary	-	-	-	-	19,869,678	(19,869,678)	-
Transfer to shareholders' current account (Notes 3)	(200,000,000)	200,000,000	-	-	-	-	-
Issue of shares at inception (Note 14)	183,625	(183,625)	-	-	-	-	-
Issue of new shares (Note 14)	256,959,232	(199,816,375)	566,808,172	-	-	-	623,951,029
At 1 January 2023	257,142,857	-	566,808,172	-	21,369,678	236,360,943	1,081,681,650
Total comprehensive income for the year	-	-	-	-	-	232,378,864	232,378,864
Increase in statutory reserve of a subsidiaries	-	-	-	-	20,630,805	(20,630,805)	-
Waiver of interest payable to a related party (Note 12)	-	-	-	-	-	946,690	946,690
At 31 December 2023	257,142,857	_	566,808,172	_	42,000,483	449,055,692	1,315,007,204

4.6 CONSOLIDATED STATEMENT OF CASH FLOWS

CONSOLIDATED STATEMENT OF CASH FLOWS FOR THE YEAR ENDED 31 DECEMBER 2023

BAYANAT INTEGRATED REPORT 2023

	Notes	2023 AED	2022 AED
Cash flows from operating activities		232,378,864	202,292,344
Profit for the year			
Adjustments for:	5	12,238,375	10,585,934
Depreciation of property and equipment	6	833,943	508,234
Amortisation of intangible assets	7	105,786	-
Finance expenses	21	3,929,633	3,164,067
Interest on lease liabilities	7	11,616	-
Finance income	21	(13,085,741)	(4,401,042)
Income from Wakala deposits	13	(16,214,838)	-
Impairment (gain)/loss, net of reversals, on financial and contract assets	9,11,12	(429,286)	38,024,727
Provision for employees' end-of-service benefits	16	3,024,686	2,488,327
Loss on disposal of property and equipment		6,341	
Operating cash flows before movements in working capital		222,799,379	252,662,591
Increase / (decrease) in trade and other receivables		(18,095,573)	5,437,944
Increase in contract assets		(390,161,158)	(46,388,814)
Increase / (decrease) in contract cost		(4,106,448)	12,381,284
Decrease in refundable deposits		-	1,642,709
Decrease in inventories		-	253,621
Decrease / (increase) in due from related parties		16,049,233	(300,515,217)
Increase in trade and other payables		307,987,793	165,507,414
Increase in due to related parties		3,415,090	18,285,332
Cash generated from operating activities		137,888,316	109,266,864
Employees' end-of-service benefits paid	16	(826,705)	(678,354)
Finance cost paid		(3,396,476)	(391,394)
Net cash generated from operating activities		133,665,135	108,197,116
Investing activities			
Acquisition of property and equipment	5	(211,639,591)	(9,456,606)
Acquisition of intangible assets	6	(1,160,414)	(1,034,827)
Profit received on Wakala deposits		14,106,388	-
Finance income received		16,611,559	875,224
Proceeds on disposal of property and equipment		1,972	-
Net cash used in investing activities		(182,080,086)	(9,616,209)
Cash flows from financing activities			
Proceeds from loan from related parties	12	-	40,213,875
Repayments of loans from related parties	12	(8,580,939)	-
Interest paid	12	(131,575)	-
Payment of lease liabilities	7	(330,000)	-
Proceeds on issue of shares, net of costs incurred	14	-	623,951,029
Term deposits placed with original maturities more than three months		-	(500,000,000)
Proceeds of term deposits with original maturities more than three months		500,000,000	-
Net cash flows generated from financing activities		490,957,486	164,164,904
Net increase in cash and cash equivalents		442,542,535	262,745,811
Cash and cash equivalents at the beginning of the year		319,518,920	56,773,109
Cash and cash equivalents at the end of the year	13	762,061,455	319,518,920
Non-Cash transactions	-		·
Loan from related party set-off with due from related parties	12	49,551,207	37,692,759
Waiver of related party interest payable	12	946,690	-

4.7 NOTES TO THE CONSOLIDATED FINANCIAL STATEMENTS

1. GENERAL INFORMATION

Bayanat AI PLC (the "Company") is registered in Abu Dhabi Global Market (ADGM) under license number 000008474 as a Public Company Limited by Shares. The Company was incorporated on 28 September 2022 (the "inception date"). The registered address of the Company is Al Sarab Tower, ADGM Square, Al Maryah Island, Abu Dhabi, United Arab Emirates.

These consolidated financial statements include the financial performance, financial position and cash flows of the Company and its subsidiaries (collectively referred to as the "Group"). Please refer note 3 for the list of subsidiaries. The Group's parent company and controlling party is Group 42 Holding Ltd (the "Parent Company"), a private company registered in Abu Dhabi Global Market.

On 18 December 2023, the Board of Directors of Bayanat AI PLC approved the merger between the Company and AI Yah Satellite Communications Company PJSC (Yahsat). The offer is subject to receipt of all related governmental approvals, including regulatory approvals by the Securities and Commodities Authority (SCA), as well as shareholder approvals. As at 31 December 2023, the transaction is not yet finalised.

Should an agreement be reached between the parties, a general assembly meeting would consider approving the transaction subsequent to the year end. At this time, there is no certainty that any transaction will occur.

The principal activity of the Company is to act as a holding company for the entities within the Group. The principal activities of the subsidiaries are data classification & analysis services, technological projects management, innovation & artificial intelligence research & consultancies, data collection from one or more sources, data storing and

recovering, computer devices and equipment domain consultancy, air photography, survey planning, air photography and information management systems engineering consultancy, work measurement and space, information technology network services, marine survey engineering consultancy, maps and drawings copying services, typing and documents photocopying services, computer systems and software designing, geographical maps drawing, book publication, maps and atlas printing, onshore and offshore oil and gas fields and facilities services, unmanned aerial vehicle (drone) services and research and experimental development on natural sciences and engineering, proprietary investments, airplanes manufacturing and aircrafts parts and accessories manufacturing.

The Company's ordinary shares are listed on the Abu Dhabi Stock Exchange (ADX) as from 31 October 2022.

There were no social contributions made during the financial year ended 31 December 2023.

2. APPLICATION OF NEW AND REVISED INTERNATIONAL FINANCIAL REPORTING STANDARDS (IFRS)

2.1. NEW AND REVISED IFRS_S APPLIED WITH NO MATERIAL EFFECT ON THE CONSOLIDATED FINANCIAL STATEMENTS

The following new and revised IFRSs, which became effective for annual periods beginning on or after 1 January 2023, have been adopted in these consolidated financial statements. The application of these revised IFRSs has not had any material impact on the amounts reported for the current and prior years but may affect the accounting for future transactions or arrangements.

61 Carrier Control of the Control of

IFRS 17 Insurance Contracts (including the June 2020 and December 2021 Amendments to IFRS 17) The Group has adopted IFRS 17 and the related amendments for the first time in the current year. IFRS 17 establishes the principles for the recognition, measurement, presentation and disclosure of insurance contracts and supersedes IFRS 4 Insurance Contracts.

IFRS 17 outlines a general model, which is modified for insurance contracts with direct participation features, described as the variable fee approach. The general model is simplified if certain criteria are met by measuring the liability for remaining coverage using the premium allocation approach. The general model uses current assumptions to estimate the amount, timing and uncertainty of future cash flows and it explicitly measures the cost of that uncertainty. It takes into account market interest rates and the impact of policyholders' options and guarantees.

The Group does not have any contracts that meet the definition of an insurance contract under IFRS 17.

Amendments to IAS 1
Presentation of
Financial Statements
and IFRS Practice
Statement 2 Making
Materiality
Judgements—
Disclosure of
Accounting Policies

The Group has adopted the amendments to IAS 1 for the first time in the current year. The amendments change the requirements in IAS 1 with regard to disclosure of accounting policies. The amendments replace all instances of the term 'significant accounting policies' with 'material accounting policy information'. Accounting policy information is material if, when considered together with other information included in an entity's financial statements, it can reasonably be expected to influence decisions that the primary users of general purpose financial statements make on the basis of those financial statements.

The supporting paragraphs in IAS 1 are also amended to clarify that accounting policy information that relates to immaterial transactions, other events or conditions is immaterial and need not be disclosed. Accounting policy information may be material because of the nature of the related transactions, other events or conditions, even if the amounts are immaterial. However, not all accounting policy information relating to material transactions, other events or conditions is itself material.

The IASB has also developed guidance and examples to explain and demonstrate the application of the 'four-step materiality process' described in IFRS Practice Statement 2.

Amendments to IAS 12 Income Taxes— Deferred Tax related to Assets and Liabilities arising from a Single Transaction

differences may arise on initial recognition of an asset and liability in a transaction that is not a business combination and affects neither accounting profit nor taxable profit.

Following the amendments to IAS 12, an entity is required to recognise the related deferred tax asset and liability, with the recognition of any deferred tax asset being subject to the recoverability criteria in IAS 12.

The group has adopted the amendments to IAS 12 for the first time in the current year.

The amendments introduce a further exception from the initial recognition exemption.

Under the amendments, an entity does not apply the initial recognition exemption for

transactions that give rise to equal taxable and deductible temporary differences.

Depending on the applicable tax law, equal taxable and deductible temporary

Amendments to IAS 12 Income Taxes— International Tax Reform — Pillar Two Model Rules The Group has adopted the amendments to IAS 12 for the first time in the current year. The IASB amends the scope of IAS 12 to clarify that the Standard applies to income taxes arising from tax law enacted or substantively enacted to implement the Pillar Two model rules published by the OECD, including tax law that implements qualified domestic minimum top-up taxes described in those rules.

The amendments introduce a temporary exception to the accounting requirements for deferred taxes in IAS 12, so that an entity would neither recognise nor disclose information about deferred tax assets and liabilities related to Pillar Two income taxes.

Following the amendments, the Group is required to disclose that it has applied the exception and to disclose separately its current tax expense (income) related to Pillar Two income taxes.

Amendments to IAS 8 Accounting Polices, Changes in Accounting Estimates and Errors— Definition of Accounting Estimates The Group has adopted the amendments to IAS 8 for the first time in the current year. The amendments replace the definition of a change in accounting estimates with a definition of accounting estimates. Under the new definition, accounting estimates are "monetary amounts in financial statements that are subject to measurement uncertainty". The definition of a change in accounting estimates was deleted.

2.2. NEW AND REVISED IFRS IN ISSUE BUT NOT YET EFFECTIVE

The Group has not yet applied the following new and revised IFRSs that have been issued but are not yet effective:

NEW AND REVISED IFRSs	EFFECTIVE FOR ANNUAL PERIODS BEGINNING ON OR AFTER
Amendment to IFRS 16 <i>Leases</i> — Lease Liability in a Sale and Leaseback	1 JANUARY 2024
Amendments to IAS 1 <i>Presentation of Financial Statements</i> — Classification of Liabilities as Current or Non-current	1 JANUARY 2024
Amendments to IAS 1 <i>Presentation of Financial Statements</i> — Non-current Liabilities with Covenants	1 JANUARY 2024
Amendments to IAS 7 Statement of Cash Flows and IFRS 7 Financial Instruments: Disclosures — Supplier Finance Arrangements	1 JANUARY 2024
Amendments to IAS 21 <i>The Effects of Changes in Foreign Exchange Rates</i> — Lack of Exchangeability	1 JANUARY 2025
Amendments to IFRS 10 Consolidated Financial Statements and IAS 28 Investments in Associates and Joint Ventures — Sale or Contribution of Assets between an Investor and its Associate or Joint Venture	Effective date not yet decided.

The above stated new standards and amendments are not expected to have any significant impact on consolidated financial statements of the Group.

There are no other applicable new standards and amendments to published standards or IFRIC interpretations that have been issued that would be expected to have a material impact on the consolidated financial statements of the Group.

3. MATERIAL ACCOUNTING POLICY INFORMATION

STATEMENT OF COMPLIANCE

The consolidated financial statements have been prepared in accordance with the International Financial Reporting Standards (IFRS) as issued by International Accounting Standards Board (IASB) and the applicable requirements of Abu Dhabi Global Market ("ADGM") Companies Regulations 2020 (as amended), and Companies Regulations (International Accounting Standards) Rules 2015.

BASIS OF PREPARATION

The consolidated financial statements have been prepared on the historical cost basis. Historical cost is generally based on fair value of the consideration given in exchange for goods and services.

The consolidated financial statements of the Group is presented in United Arab Emirates Dirhams ("AED"), which is the functional currency of the Group.

On 29 September 2022, the Company entered into a Sale Agreement (the "Agreement") with Group 42 Holding Ltd (the "Ultimate Shareholder") for the transfer of shares of Bayanat GIQ PJSC (the "subsidiary") that is beneficially owned and controlled by the Ultimate Shareholder. As per the agreement, the Ultimate Shareholder has transferred the entire economic interest in the subsidiary to the Company.

On 12 October 2022, the Company has completed the legal formalities in accordance with the Sales Agreement (the "Agreement") entered into with Ultimate Shareholder for issuing 1,998,161,764 shares of AED 0.1 each to the Shareholder in lieu of 199,999,971 shares of AED 1 each of Bayanat GIQ PJSC (the "Subsidiary"). The aforementioned transfer of shares to the Company is a common control transaction as the subsidiary will continue to be controlled by the Ultimate Shareholder before and after the reorganization. Therefore, this reorganization is considered to be outside the scope of IFRS 3: Business Combinations.

The Company has applied the pooling of interest method of accounting for the reorganization.

The basic principle of accounting for business combinations under common control using the pooling of interest method is that the reorganization is without economic substance from the perspective of the controlling party and the combining parties are presented as if they had always been combined. To this effect, the Company accounts for the transaction from the beginning of the period in which the combination occurs, irrespective of its actual date and presents the comparatives to include all combining entities.

The concept of pooling of interest is generally based on the premise of a continuation of the combining entities. Consequently, the pre-combination equity composition and history associated with the assets and liabilities would be carried forward upon the combination. In the comparatives of the consolidated statement of changes in equity for the year ended 31 December 2023:

- The share capital of the subsidiary being combined is reflected as 'shareholders' current account';
- The retained earnings of the subsidiary being combined is reflected under 'retained earnings'; and
- The statutory reserves of the subsidiary being combined is reflected under 'other reserves'.

BASIS OF CONSOLIDATION

The consolidated financial statements incorporate the financial position and performance of the Company and its subsidiary. Control is achieved when the Company:

- Has the power over the investee:
- Is exposed, or has rights, to variable returns from its involvement with the investee; and
- Has the ability to use its power to affects its returns.

The Company reassesses whether or not it controls an investee if facts and circumstances indicate that there are changes to one or more of the three elements of control listed above.

When the Company has less than a majority of the voting rights of an investee, it considers that it has power over the investee when the voting rights are sufficient to give it the practical ability to direct the relevant activities of the investee unilaterally. The Company considers all relevant facts and circumstances in assessing whether or not the Company's voting rights in an investee are sufficient to give it power, including:

- The size of the Company's holding of voting rights relative to the size and dispersion of holdings of the other vote holders;
- Potential voting rights held by the Company, other vote holders or other parties;
- Rights arising from other contractual arrangements; and
- Any additional facts and circumstances that indicate that the Company has, or does not have, the current ability to direct the relevant activities at the time that decisions need to be made, including voting patterns at previous shareholders' meetings.

Consolidation of a subsidiary begins when the Company obtains control over the subsidiary and ceases when the Company loses control of the subsidiary. Specifically, the results of subsidiaries acquired or disposed of during the year are included in profit or loss from the date the Company gains control until the date when the Company ceases to control the subsidiary.

Where necessary, adjustments are made to the consolidated financial statements of subsidiaries to bring the accounting policies used into line with the Group's accounting policies.

All intragroup assets and liabilities, equity, income, expenses and cash flows relating to transactions between the members of the Group are eliminated on consolidation.

Non-controlling interests in subsidiaries are identified separately from the Group's equity therein. Those interests of non-controlling shareholders that are present ownership interests entitling their holders to a proportionate share of net assets upon liquidation may initially be measured at fair value or at the non-controlling interest's proportionate share of the fair

value of the acquiree's identifiable net assets. The choice of measurement is made on an acquisition-by-acquisition basis. Other non-controlling interests acquisition, the carrying amount of non-controlling are initially measured at fair value. Subsequent to interests is the amount of those interests at initial recognition plus the non-controlling interest's share of subsequent changes in equity.

Profit or loss and each component of other comprehensive income are attributed to the owners of the Company and to the non-controlling interests. Total comprehensive income of the subsidiaries is attributed to the owners of the Company and to the non-controlling interest even if this results in the non-controlling interests having a deficit balance.

Changes in the Group's interests in subsidiaries that do not result in a loss of control are accounted for as equity transactions. The carrying amount of the Group's interests and the non-controlling interests are adjusted to reflect the changes in their relative interests in the subsidiaries. Any difference between the amount by which the noncontrolling interests are adjusted and the fair value of the consideration paid or received is recognised directly in equity and attributed to the owners of the Company.

When the Group loses control of a subsidiary, the gain or loss on disposal recognised in profit or loss is calculated as the difference between (i) the aggregate of the fair value of the consideration received and the fair value of any retained interest and (ii) the previous carrying amount of the assets (including goodwill), less liabilities of the subsidiary and any non-controlling interests. All amounts previously recognised in other comprehensive income in relation to that subsidiary are accounted for as if the Group had directly disposed of the related assets or liabilities of the subsidiary (i.e. reclassified to profit or loss or transferred to another category of equity as required/permitted by applicable IFRS Standards). The fair value of any investment retained in the former subsidiary at the date when control is lost is regarded as the fair value on initial recognition for subsequent accounting under IFRS 9 when applicable, or the cost on initial recognition of an investment in an associate or a joint venture.

GROUP STRUCTURE

The consolidated financial statements incorporate the financial position and performance of the Company and its subsidiary as disclosed below:

OWNERSHIP INTEREST						
NAME OF SUBSIDARY	2023	2022	COUNTRY OF INCORPORATION	PRINCIPAL ACTIVITIES		
Bayanat GIQ PJSC	100%	100%	UAE	REFER NOTE 1		
Mira Aerospace Ltd (a)	100%	-	UAE	REFER NOTE 1		
Bayanat Investments Ltd (b)	100%	-	UAE	REFER NOTE 1		
Mira Aerospace Manufacturing - Sole Proprietorship L.L.C. (c)	100%	-	UAE	REFER NOTE 1		

- (a) Bayanat AI PLC has incorporated Mira Aerospace Ltd on 16 January 2023 as a fully owned subsidiary of Bayanat AI PLC. Mira Aerospace Ltd is registered in Abu Dhabi Global Market (ADGM) under license number 000009112 as a Private Company Limited by Shares. The principal activity of Mira Aerospace Ltd is unmanned aerial vehicle (drone) services and research and experimental development on natural sciences and engineering.
- (b)On 17 January 2023 Bayanat AI PLC has incorporated a fully owned subsidiary Bayanat Investments Ltd registered in Abu Dhabi Global Market (ADGM) under license number 000009117 as a Private Company Limited by Shares. The principal activity of Bayanat Investments Ltd is proprietary investment. The subsidiary is dormant and had no operations in the current year.
- (c) On 19 June 2023 Mira Aerospace Ltd has incorporated a fully owned subsidiary Mira Aerospace Manufacturing registered under industrial license number IN-2005665 as a Sole Proprietorship L.L.C. The principal activity of Mira Aerospace Manufacturing are airplanes manufacturing and aircrafts parts and accessories manufacturing.

OPERATING SEGMENTS

Operating segments are reported in a manner consistent with the internal reporting provided to the Group's executive management.

An operating segment is a component of the Group that engages in business activities from which it may earn revenues and incur expenses, including revenues and expenses that relate to transactions with any of the Group's other components. All operating segments' operating results are reviewed regularly by the Group's executive management to make decisions about resources to be allocated to the segment and assess its performance, and for which financial information is available (note 25).

REVENUE RECOGNITION

Revenue is measured at an amount that reflects the considerations, to which an entity expects to be entitled in exchange for transferring goods and services to customer, excluding amounts collected on behalf of third parties. The Group assesses its revenue arrangements against specific criteria to determine if it is acting as principal or agent.

When the Group satisfies a performance obligation by delivering the promised goods or services it creates a contract-based asset on the amount of consideration earned by the performance. Where the amount of consideration received from a customer exceeds the amount of revenue recognised, this gives rise to a contract liability.

The Group recognises revenue from development of computer software and artificial intelligence services for specialised business applications.

REVENUE RECOGNISED OVER TIME

DEVELOPMENT OF SOFTWARE AND ARTIFICIAL INTELLIGENCE SERVICES

The Group provides a service of developing, installation and maintenance of various software and artificial intelligence products for specialised business operations which are long term in nature. Such services are recognised as a performance obligation satisfied over time. Revenue is recognised for these services based on the stage of completion of the performance milestones of the contract.

The management has assessed that the stage of completion of performance milestones as at the end of the reporting period is an appropriate measure of progress towards complete satisfaction of these performance obligations under *IFRS 15 - Revenue from Contracts with Customers*.

Payment for installation of software services is not due from the customer until the installation services are complete and therefore a contract asset is recognised over the period in which the installation services are performed representing the entity's right to consideration for the services performed to date.

REVENUE RECOGNISED POINT IN TIME

In certain short-term contracts, as the transfer of control of a product or service to a customer is immediate, revenue is recognized as point in time.

CONTRACT ASSETS AND LIABILITIES

The Group has determined that contract assets and liabilities are to be recognised at the performance obligation level and not at the contract level and both contract assets and liabilities are to be presented separately in the consolidated financial statements. The Group classifies its contract assets and liabilities as current and non-current based on the timing and pattern of flow of economic benefits.

PROPERTY AND EQUIPMENT

RECOGNITION AND MEASUREMENT

Items of property and equipment are stated at historical cost less accumulated depreciation and accumulated impairment losses, if any.

The cost of property and equipment is the purchase cost, together with any incidental expenses of acquisition. The cost of self-constructed assets includes the cost of materials, direct labour, the initial estimate, where relevant, of the costs of dismantling and removing the items and restoring the site on which they are located, and an appropriate proportion of production overheads.

SUBSEQUENT COSTS

The cost of replacing component of an item of property and equipment is recognised in the carrying amount of the item if it is probable that the future economic benefits embodied within the component will flow to the Group and its cost can be measured reliably. The costs of the day-to-day servicing of property and equipment are recognised in the consolidated statement of profit or loss and other comprehensive income.

DEPRECIATION

Depreciation is recognised so as to write off the cost or valuation of assets (other than freehold land and capital work in progress) less their residual values over their useful lives, using the straight-line method, on the following basis:

	YEARS
Leasehold Improvements	5
Office and Computer Equipment	3
Furniture and Fixtures	3
Motor vehicles	3

The estimated useful lives, residual values and depreciation method are reviewed at the end of each reporting period, with the effect of any changes in estimate accounted for on a prospective basis.

An item of property and equipment is derecognised upon disposal or when no future economic benefits are expected to arise from the continued use of the asset. The gain or loss arising on the disposal or retirement of an asset is determined as the difference between the sales proceeds and the carrying amount of the asset and is recognised in profit or loss.

CAPITAL WORK-IN-PROGRESS

Expenditure incurred on property and equipment which are not complete and ready for use at the reporting date are treated as capital work-in-progress. Depreciation is not provided on such assets until they are ready for their intended use and transferred to the appropriate asset category.

INTANGIBLE ASSETS

INTANGIBLE ASSETS ACQUIRED SEPARATELY

Intangible assets with finite useful lives that are acquired separately are carried at cost less accumulated amortisation and accumulated impairment losses. Amortisation is recognised on a straight-line basis over their estimated useful lives on the following basis:

	YEARS
Computer Software and Licenses	3

The estimated useful life and amortisation method are reviewed at the end of each reporting period, with the effect of any changes in estimate being accounted for on a prospective basis. Intangible assets with indefinite useful lives that are acquired separately are carried at cost less accumulated impairment losses.

DERECOGNITION OF INTANGIBLE ASSETS

An intangible asset is derecognised on disposal, or when no future economic benefits are expected from use or disposal. Gains or losses arising from derecognition of an intangible asset, measured as the difference between the net disposal proceeds and the carrying amount of the asset, are recognised in profit or loss when the asset is derecognised.

LEASES

THE GROUP AS A LESSEE

The Group assesses whether a contract is or contains a lease, at inception of the contract. The Group recognises a right-of-use asset and a corresponding lease liability with respect to all lease arrangements in which it is the lessee, except for short-term leases (defined as leases with a lease term of 12 months or less) and leases of low value assets. For these leases, the Group recognises the lease payments as an operating expense on a straight-line basis over the term of the lease unless another systematic basis is more representative of the time pattern in which economic benefits from the leased assets are consumed.

The lease liability is initially measured at the present value of the lease payments that are not paid at the commencement date, discounted by using the rate implicit in the lease. If this rate cannot be readily determined, the Group uses its incremental borrowing rate. Generally, the Group uses its incremental borrowing rate as the discount rate.

Lease payments included in the measurement of the lease liability comprise:

- fixed lease payments (including in-substance fixed payments), less any lease incentives receivable;
- variable lease payments that depend on an index or rate, initially measured using the index or rate at the commencement date;
- the amount expected to be payable by the lessee under residual value guarantees;
- the exercise price of purchase options, if the lessee is reasonably certain to exercise the options; and
- payments of penalties for terminating the lease, if the lease term reflects the exercise of an option to terminate the lease.

The lease liability is subsequently measured by increasing the carrying amount to reflect interest on the lease liability (using the effective interest method) and by reducing the carrying amount to reflect the lease payments made.

The Group remeasures the lease liability (and makes a corresponding adjustment to the related right-of-use asset) whenever:

• The lease term has changed or there is a significant event or change in circumstances resulting in a change in the assessment of exercise of a purchase

option, in which case the lease liability is remeasured by discounting the revised lease payments using a revised discount rate.

- The lease payments change due to changes in an index or rate or a change in expected payment under a guaranteed residual value, in which cases the lease liability is re-measured by discounting the revised lease payments using the initial discount rate (unless the lease payments change is due to a change in a floating interest rate, in which case a revise discount rate is used).
- A lease contract is modified and the lease modification is not accounted for as a separate lease, in which case the lease liability is re-measured based on the lease term of the modified lease by discounting the revised lease payments using a revised discount rate at the effective date of the modification.

The Group did not make any such adjustments during the periods presented.

The right-of-use assets comprise the initial measurement of the corresponding lease liability, lease payments made at or before the commencement day, less any lease incentives received and any initial direct costs. They are subsequently measured at cost less accumulated depreciation and accumulated impairment losses. Whenever the Group incurs an obligation for costs to dismantle and remove a leased asset, restore the site on which it is located or restore the underlying asset to the condition required by the terms and conditions of the lease, a provision is recognised and measured under IAS 37.

Right-of-use assets are depreciated over the shorter period of lease term and useful life of the right-of-use asset. If a lease transfers ownership of the underlying asset or the cost of the right-of-use asset reflects that the Group expects to exercise a purchase option, the related right-of-use asset is depreciated over the useful life of the underlying asset. The depreciation starts at the commencement date of the lease. The right-of-use assets are presented as a separate line in the consolidated statement of financial position.

The Group applies IAS 36 to determine whether a right-of-use asset is impaired and accounts for any identified impairment loss as described in the 'Property, Plant and Equipment' policy.

Variable rents that do not depend on an index or rate are not included in the measurement the lease liability and the right-of-use asset. The related payments are recognised as an expense in the period in which the event or condition that triggers those payments occurs.

As a practical expedient, IFRS 16 permits a lessee not to separate non-lease components, and instead account for any lease and associated non-lease components as a single arrangement. The Group has not used this practical expedient. For a contract that contain a lease component and one or more additional lease or non-lease components, the Group allocates the consideration in the contract to each lease component on the basis of the relative stand-alone price of the lease component and the aggregate stand-alone price of the non-lease components.

IMPAIRMENT OF TANGIBLE AND INTANGIBLE ASSETS

At the end of each reporting period, the Group reviews the carrying amounts of its tangible assets and intangible assets to determine whether there is any indication that those assets have suffered an impairment loss. If any such indication exists, the recoverable amount of the asset is estimated in order to determine the extent of the impairment loss (if any). Where it is not possible to estimate the recoverable amount of an individual asset, the Group estimates the recoverable amount of the cash-generating unit to which the asset belongs. Where a reasonable and consistent basis of allocation can be identified, corporate assets are also allocated to individual cash-generating units, or otherwise they are allocated to the smallest Group of cash-generating units for which a reasonable and consistent allocation basis can be identified.

Recoverable amount is the higher of fair value less costs to sell and value in use. In assessing value in use, the estimated future cash flows are discounted to their present value using a discount rate that reflects current market assessments of the time value of money and the risks specific to the assets for which the estimates of future cash flows have not been adjusted.

If the recoverable amount of an asset (or cashgenerating unit) is estimated to be less than its carrying amount, the carrying amount of the asset (or cashgenerating unit) is reduced to its recoverable amount. An impairment loss is recognised immediately in profit or loss, unless the relevant asset is carried at a revalued amount, in which case the impairment loss is treated as a revaluation decrease.

Where an impairment loss subsequently reverses, the carrying amount of the asset (or cash-generating unit) is increased to the revised estimate of its recoverable amount, but so that the increased carrying amount does not exceed the carrying amount that would have been determined had no impairment loss been recognised for the asset (or cash-generating unit) in prior years. A reversal of an impairment loss is recognised immediately in profit or loss to the extent that it eliminates the impairment loss which has been recognised for the asset in prior years.

INVESTMENTS IN ASSOCIATE AND JOINT VENTURE

An associate is an entity over which the Group has significant influence and that is neither a subsidiary nor an interest in a joint venture. Significant influence is the power to participate in the financial and operating policy decisions of the investee but is not control or joint control over those policies.

A joint venture is a joint arrangement whereby the parties that have joint control of the arrangement have rights to the net assets of the joint arrangement. Joint control is the contractually agreed sharing of control of an arrangement, which exists only when decisions about the relevant activities require unanimous consent of the parties sharing control.

The results and assets and liabilities of associates or joint ventures are incorporated in these consolidated financial statements using the equity method of accounting, except when the investment is classified as held for sale, in which case it is accounted for in accordance with IFRS 5.

Under the equity method, an investment in an associate or a joint venture is recognised initially in the consolidated statement of financial position at cost and adjusted thereafter to recognise the Group's share of the profit or loss and other comprehensive income of the associate or joint venture. When the Group's share of losses of an associate or a joint venture exceeds the Group's interest in that associate or joint venture (which includes any long-term interests that, in substance, form part of the Group's net investment in the associate or joint venture), the Group discontinues recognising its share of further losses. Additional losses are recognised only to the extent that the Group has incurred legal or constructive obligations or made payments on behalf of the associate or joint venture.

An investment in an associate or a joint venture is accounted for using the equity method from the date on which the investee becomes an associate or a joint venture. On acquisition of the investment in an associate or a joint venture, any excess of the cost of the investment over the Group's share of the net fair value of the identifiable assets and liabilities of the investee is recognised as goodwill, which is included within the carrying amount of the investment. Any excess of the Group's share of the net fair value of the identifiable assets and liabilities over the cost of the investment, after reassessment, is recognised immediately in profit or loss in the period in which the investment is acquired.

INVENTORIES

Inventories are stated at the lower of cost and net realisable value. Cost comprises direct materials and, where applicable, direct labour costs and those overheads that have been incurred in bringing the inventories to their present location and condition. Cost is calculated using the weighted average cost method. Net realisable value represents the estimated selling price less all estimated costs of completion and costs to be incurred in marketing, selling and distribution.

PROVISIONS

Provisions are recognised when the Group has a present obligation (legal or constructive) as a result of a past event, it is probable that the Group will be required to settle that obligation and a reliable estimate can be made of the amount of the obligation.

The amount recognised as a provision is the best estimate of the consideration required to settle the present obligation at the reporting date, considering the risks and uncertainties surrounding the obligation. Where a provision is measured using the cash flows estimated to settle the present obligation, its carrying amount is the present value of those cash flows (when the effect of the time value of money is material).

WARRANTIES

Provisions for the expected cost of warranty obligations under local sale of goods legislation are recognised at the date of sale of the relevant products, at the directors' best estimate of the expenditure required to settle the Group's obligation.

CONTINGENCIES

Contingent liabilities are not recognised in the consolidated financial statements. They are disclosed unless the possibility of an outflow of resources embodying economic benefits is remote. Contingent assets are not recognised in the consolidated financial statements but disclosed when an inflow of economic benefits is probable.

EMPLOYEES' END-OF-SERVICE BENEFITS

An accrual is made for the estimated liability for employees' entitlement to annual leave and leave passage as a result of services rendered by eligible employees up to the end of the year.

A provision is also made for the full amount of end of service benefit due to non-UAE national employees in accordance with the ADGM Employment Regulations 2019, for their period of service up to the end of the year. The accrual relating to annual leave and leave passage is disclosed as a current liability, while the provision relating to end of service benefit is disclosed as a non-current liability.

Pension contributions are made in respect of UAE national employees to the UAE General Pension and Social Security Authority in accordance with the UAE Federal Law No. (2) of 2000 for Pension and Social Security. Such contributions are charged to profit or loss during the employees' period of service.

FOREIGN CURRENCIES

For the purpose of these consolidated financial statements United Arab Emirates Dirhams ("AED") is the functional and the presentation currency of the Group.

In preparing the consolidated financial statements of the Group, transactions in currencies other than the Group's functional currency (foreign currencies) are recognised at the rates of exchange prevailing at the dates of the transactions. At the end of each reporting period, monetary items denominated in foreign currencies are retranslated at the rates prevailing at that date. Non-monetary items carried at fair value that are denominated in foreign currencies are retranslated at the rates prevailing at the date when the fair value was determined. Non-monetary items that are measured in terms of historical cost in a foreign currency are not retranslated. Exchange differences on monetary items are recognised in profit or loss in the period in which they arise except as otherwise stated in the Standards.

Non-monetary items that are measured at fair value in a foreign currency are translated using the exchange rates at the date when the fair value was determined. Translation differences on assets and liabilities carried at fair value are reported as part of the fair value gain or loss. For example, translation differences on non-monetary assets and liabilities such as equities held at fair value through profit or loss are recognised in profit or loss as part of the fair value gain or loss and translation differences on non-monetary assets such as equities classified as at fair value through other comprehensive income are recognised in other comprehensive income.

FAIR VALUE MEASUREMENT

Fair value is the price that would be received to sell an asset or paid to transfer a liability in an orderly transaction between market participants at the measurement date in the principal or, in its absence, the most advantageous market to which the Group has access at that date. The fair value of a liability reflects its non-performance risk.

A number of the Group's accounting policies and disclosures require the measurement of fair values, for both financial and non-financial assets and liabilities.

When one is available, the Group measures the fair value of an instrument using the quoted price in an active market for that instrument. A market is regarded as active if transactions for the asset or liability take place with sufficient frequency and volume to provide pricing information on an ongoing basis.

If there is no quoted price in an active market, then the Group uses valuation techniques that maximise the use of relevant observable inputs and minimise the use of unobservable inputs. The chosen valuation technique incorporates all of the factors that market participants would consider in pricing a transaction.

If an asset or a liability measured at fair value has a bid price and an ask price, then the Group measures assets and long positions at a bid price and liabilities and short positions at an ask price.

The best evidence of the fair value of a financial instrument on initial recognition is normally the transaction price - i.e. the fair value of the consideration given or received. If the Group determines that the fair value on initial recognition differs from the transaction price and the fair value is evidenced neither by a quoted price in an active market for an identical asset or liability nor based on a valuation technique for which any unobservable inputs are judged to be insignificant in relation to the measurement, then the financial instrument is initially measured at fair value, adjusted to defer the difference between the fair value on initial recognition and the transaction price. Subsequently, that difference is recognised in profit or loss on an appropriate basis over the life of the instrument but no later than when the valuation is wholly supported by observable market data or the transaction is closed out.

CASH AND CASH EQUIVALENTS

In the consolidated statement of financial position, cash and bank balances comprise cash (i.e. cash on hand and term deposit) and cash equivalents. Cash equivalents are short-term (generally with original maturity of three months or less), highly liquid investments that are readily convertible to a known amount of cash and which are subject to an insignificant risk of changes in value. Cash equivalents are held for the purpose of meeting short-term cash commitments rather for investment or other purposes.

For the purposes of the consolidated statement of cash flows, cash and cash equivalents consist of cash and cash equivalents as defined above and form an integral part of the Group's cash.

FINANCIAL INSTRUMENTS

Financial assets and financial liabilities are recognised in the Group's consolidated statement of financial position when the Group becomes a party to the contractual provisions of the instrument.

Financial assets and financial liabilities are initially measured at fair value except for trade receivables that do not have a significant financing component which are measured at transaction price. Transaction costs that are directly attributable to the acquisition or issue of financial assets and financial liabilities (other than financial assets and financial liabilities at fair value through profit or loss) are added to or deducted from the fair value of the financial assets or financial liabilities, as appropriate, on initial recognition. Transaction costs directly attributable to the acquisition of financial assets or financial liabilities at fair value through profit or loss are recognised immediately in the consolidated statement of profit or loss.

FINANCIAL ASSETS

All regular way purchases or sales of financial assets are recognised and derecognised on a trade date basis. Regular way purchases or sales are purchases or sales of financial assets that require delivery of assets within the time frame established by regulation or convention in the marketplace.

All recognised financial assets are measured subsequently in their entirety at either amortised cost or fair value, depending on the classification of the financial assets.

CLASSIFICATION OF FINANCIAL ASSETS

Debt instruments that meet the following conditions are measured subsequently at amortised cost:

- The financial asset is held within a business model whose objective is to hold financial assets in order to collect contractual cash flows; and
- The contractual terms of the financial asset give rise on specified dates to cash flows that are solely payments of principal and interest on the principal amount outstanding.

Debt instruments that meet the following conditions are measured subsequently at fair value through other comprehensive income (FVTOCI):

- The financial asset is held within a business model whose objective is achieved by both collecting contractual cash flows and selling the financial assets; and
- The contractual terms of the financial asset give rise on specified dates to cash flows that are solely payments of principal and interest on the principal amount outstanding.

By default, all other financial assets are measured subsequently at fair value through profit or loss (FVTPL).

Despite the foregoing, the Group may make the following irrevocable election / designation at initial recognition of a financial asset:

- The Group may irrevocably elect to present subsequent changes in fair value of an equity investment in other comprehensive income if certain criteria are met (see (iii) below); and
- The Group may irrevocably designate a debt investment that meets the amortised cost or FVTOCI criteria as measured at FVTPL if doing so eliminates or significantly reduces an accounting mismatch.

i) AMORTISED COST AND EFFECTIVE INTEREST RATE METHOD

The effective interest method is a method of calculating the amortised cost of a debt instrument and of allocating interest income over the relevant period.

For financial instruments other than purchased or originated credit-impaired financial assets (i.e. assets that are credit-impaired on initial recognition), the effective interest rate is the rate that exactly discounts

estimated future cash receipts (including all fees and points paid or received that form an integral part of the effective interest rate, transaction costs and other premiums or discounts) excluding expected credit losses, through the expected life of the debt instrument, or, where appropriate, a shorter period, to the gross carrying amount of the debt instrument on initial recognition. For purchased or originated credit-impaired financial assets, a credit-adjusted effective interest rate is calculated by discounting the estimated future cash flows, including expected credit losses, to the amortised cost of the debt instrument on initial recognition.

The amortised cost of a financial asset is the amount at which the financial asset is measured at initial recognition minus the principal repayments, plus the cumulative amortisation using the effective interest method of any difference between that initial amount and the maturity amount, adjusted for any loss allowance. The gross carrying amount of a financial asset is the amortised cost of a financial asset before adjusting for any loss allowance.

Interest income is recognised using the effective interest method for debt instruments measured subsequently at amortised cost and at FVTOCI. For financial instruments other than purchased or originated credit-impaired financial assets, interest income is calculated by applying the effective interest rate to the gross carrying amount of a financial asset, except for financial assets that have subsequently become credit-impaired (see below). For financial assets that have subsequently become credit-impaired, interest income is recognised by applying the effective interest rate to the amortised cost of the financial asset. If, in subsequent reporting periods, the credit risk on the credit-impaired financial instrument improves so that the financial asset is no longer credit-impaired, interest income is recognised by applying the effective interest rate to the gross carrying amount of the financial asset.

For purchased or originated credit-impaired financial assets, the Group recognises interest income by applying the credit-adjusted effective interest rate to the amortised cost of the financial asset from initial recognition. The calculation does not revert to the gross basis even if the credit risk of the financial asset subsequently improves so that the financial asset is no longer credit-impaired.

Interest income is recognised in profit or loss and is included in the "finance income" line item (note 21). Income from Wakala deposits (note 13) is recognised in separate line item in profit or loss.

ii) DEBT INSTRUMENTS CLASSIFIED AS AT FVTOCI

Debt instruments held by the Group are classified as at FVTOCI. These instruments are initially measured at fair value plus transaction costs. Subsequently, changes in the carrying amount of these instruments as a result of foreign exchange gains and losses, impairment gains or losses and interest income calculated using the effective interest method are recognised in profit or loss. The amounts that are recognised in profit or loss are the same as the amounts that would have been recognised in profit or loss if these instruments had been measured at amortised cost. All other changes in the carrying amount of these instruments are recognised in other comprehensive income. When these instruments are derecognised, the cumulative gains or losses previously recognised in other comprehensive income are reclassified to profit or loss.

iii) EQUITY INSTRUMENTS CARRIED AS AT FVTOCI

On initial recognition, the Group may make an irrevocable election (on an instrument-by-instrument basis) to designate investments in equity instruments as at FVTOCI. Designation at FVTOCI is not permitted if the equity investment is held for trading or if it is contingent consideration recognised by an acquirer in a business combination.

Investments in equity instruments at FVTOCI are initially measured at fair value plus transaction costs. Subsequently, they are measured at fair value with gains and losses arising from changes in fair value recognized in other comprehensive income and accumulated in the investments revaluation reserve. The cumulative gain or loss is not reclassified to profit or loss on disposal of the equity investments, instead, it is transferred to retained earnings.

Dividends on these investments in equity instruments are recognised in profit or loss in accordance with IFRS 9, unless the dividends clearly represent a recovery of part of the cost of the investment.

The Group designated all investments in equity instruments that are not held for trading as at FVTOCI on initial recognition.

A financial asset is held for trading if:

- It has been acquired principally for the purpose of selling it in the near term; or
- On initial recognition it is part of a portfolio of identified financial instruments that the Group manages together and has evidence of a recent actual pattern of short-term profit-taking; or
- It is a derivative (except for a derivative that is a financial guarantee contract or a designated and effective hedging instrument).

iv) FINANCIAL ASSETS AT FVTPL

Financial assets that do not meet the criteria for being measured at amortised cost or FVTOCI are measured at FVTPL. Specifically:

- Investments in equity instruments are classified as at FVTPL, unless the Group designates an equity investment that is neither held for trading nor a contingent consideration arising from a business combination as at FVTOCI on initial recognition.
- Debt instruments that do not meet the amortised cost criteria or the FVTOCI criteria are classified as at FVTPL. In addition, debt instruments that meet either the amortised cost criteria or the FVTOCI criteria may be designated as at FVTPL upon initial recognition if such designation eliminates or significantly reduces a measurement or recognition inconsistency (so called 'accounting mismatch') that would arise from measuring assets or liabilities or recognising the gains and losses on them on different bases. The Group has not designated any debt instruments as at FVTPL.

Financial assets at FVTPL are measured at fair value at the end of each reporting period, with any fair value gains or losses recognised in profit or loss to the extent they are not part of a designated hedging relationship. The net gain or loss recognised in profit or loss includes any dividend or interest earned on the financial asset and is included in the 'other gains and losses' line item.

IMPAIRMENT OF FINANCIAL ASSETS

The Group recognises a loss allowance for expected credit losses on trade and other receivables (excluding advances to suppliers and prepayments), refundable deposits, contract assets, due from related parties and bank balances. The amount of expected credit losses is updated at each reporting date to reflect changes in credit risk since initial recognition of the respective financial instrument.

The Group always recognises lifetime ECL for trade and other receivables (excluding advances to suppliers and prepayments), refundable deposits, contract assets, due from related parties and bank balances. The expected credit losses on these financial assets are estimated using a loss rate that is specific to the debtors, general economic conditions and an assessment of both the current as well as the forecast direction of conditions at the reporting date, including time value of money where appropriate.

For all other financial instruments, the Group recognises lifetime ECL when there has been a significant increase in credit risk since initial recognition. However, if the credit risk on the financial instrument has not increased significantly since initial recognition, the Group measures the loss allowance for that financial instrument at an amount equal to 12-month ECL.

Lifetime ECL represents the expected credit losses that will result from all possible default events over the expected life of a financial instrument. In contrast, 12-month ECL represents the portion of lifetime ECL that is expected to result from default events on a financial instrument that are possible within 12 months after the reporting date.

i) SIGNIFICANT INCREASE IN CREDIT RISK

In assessing whether the credit risk on a financial instrument has increased significantly since initial recognition, the Group compares the risk of a default occurring on the financial instrument as at the reporting date with the risk of a default occurring on the financial instrument as at the date of initial recognition. In making this assessment, the Group considers both quantitative and qualitative information that is reasonable and supportable, including historical experience and forward-looking information that is available without undue cost or effort. Forward looking information considered includes the future prospects of the industries in which the Group's debtors operate, obtained from economic expert reports, financial analysts, governmental bodies, relevant think-tanks and other similar organisations, as well as consideration of various external sources of actual and forecast economic information that relate to the Group's core operations.

In particular, the following information is considered when assessing whether credit risk has increased

significantly since initial recognition:

- An actual or expected significant deterioration in the financial instrument's external (if available) or internal credit rating;
- Significant deterioration in external market indicators of credit risk for a particular financial instrument, e.g. a significant increase in the credit spread, the credit default swap prices for the debtor, or the length of time or the extent to which the fair value of a financial asset has been less than its amortised cost;
- Existing or forecast adverse changes in business, financial or economic conditions that are expected to cause a significant decrease in the debtor's ability to meet its debt obligations;
- An actual or expected significant deterioration in the operating results of the debtor;
- Significant increases in credit risk on other financial instruments of the same debtor; and
- An actual or expected significant adverse change in the regulatory, economic, or technological environment of the debtor that results in a significant decrease in the debtor's ability to meet its debt obligations.

Irrespective of the outcome of the above assessment, the Group presumes that the credit risk on a financial asset has increased significantly since initial recognition when contractual payments are more than 30 days past due, unless the Group has reasonable and supportable information that demonstrates otherwise.

The Group assumes that the credit risk on a financial instrument has not increased significantly since initial recognition if the financial instrument is determined to have low credit risk at the reporting date. A financial instrument is determined to have low credit risk if:

- The financial instrument has a low risk of default,
- The borrower has a strong capacity to meet its
- contractual cash flow obligations in the near term, and
- Adverse changes in economic and business conditions in the longer term may, but will not necessarily, reduce the ability of the borrower to fulfil its contractual cash flow obligations.

The Group regularly monitors the effectiveness of the criteria used to identify whether there has been a significant increase in credit risk and revises them as appropriate to ensure that the criteria are capable of identifying significant increase in credit risk before the amount becomes past due.

ii) DEFINITION OF DEFAULT

The Group employs statistical models to analyse the data collected and generate estimates of probability of default ("PD") of exposures with the passage of time. This analysis includes the identification for any changes in default rates and changes in key macro-economic factors across various geographies of the Group.

iii) CREDIT-IMPAIRED FINANCIAL ASSETS

A financial asset is credit-impaired when one or more events that have a detrimental impact on the estimated future cash flows of that financial asset have occurred. Evidence that a financial asset is credit-impaired includes observable data about the following events:

- (a) significant financial difficulty of the issuer or the borrower;
- (b) a breach of contract, such as a default or past due event (see (ii) above);
- (c) the lender(s) of the borrower, for economic or contractual reasons relating to the borrower's financial difficulty, having granted to the borrower a concession(s) that the lender(s) would not otherwise consider;
- (d) it is becoming probable that the borrower will enter bankruptcy or other financial reorganisation; or(e) the disappearance of an active market for that financial asset because of financial difficulties.

iv) WRITE-OFF POLICY

The Group writes off a financial asset when there is information indicating that the counterparty is in severe financial difficulty and there is no realistic prospect of recovery e.g. when the debtor has been placed under liquidation or has entered into bankruptcy proceedings, or in the case of trade receivables, when the amounts are over two years past due, whichever occurs sooner. Financial assets written off may still be subject to enforcement activities under the Group's recovery procedures, considering legal advice where appropriate. Any recoveries made are recognised in profit or loss.

v) MEASUREMENT AND RECOGNITION OF EXPECTED CREDIT LOSSES

The measurement of expected credit losses is a function of the probability of default, loss given default (i.e. the magnitude of the loss if there is a default) and the exposure at default. The assessment of the probability of default and loss given default is based on historical data adjusted by forward-looking information as

described above. As for the exposure at default, for financial assets, this is represented by the assets' gross carrying amount at the reporting date; for financial guarantee contracts, the exposure includes the amount drawn down as at the reporting date, together with any additional amounts expected to be drawn down in the future by default date determined based on historical trend, the Group's understanding of the specific future financing needs of the debtors, and other relevant forward-looking information.

For financial assets, the expected credit loss is estimated as the difference between all contractual cash flows that are due to the Group in accordance with the contract and all the cash flows that the Group expects to receive, discounted at the original effective interest rate.

DERECOGNITION OF FINANCIAL ASSETS

The Group derecognises a financial asset only when the contractual rights to the cash flows from the asset expire, or when it transfers the financial asset and substantially all the risks and rewards of ownership of the asset to another entity. If the Group neither transfers nor retains substantially all the risks and rewards of ownership and continues to control the transferred asset, the Group recognises its retained interest in the asset and an associated liability for amounts it may have to pay. If the Group retains substantially all the risks and rewards of ownership of a transferred financial asset, the Group continues to recognise the financial asset and also recognises a collateralised borrowing for the proceeds received.

On derecognition of a financial asset measured at amortised cost, the difference between the asset's carrying amount and the sum of the consideration received and receivable is recognised in profit or loss. In addition, on derecognition of an investment in a debt instrument classified as at FVTOCI, the cumulative gain or loss previously accumulated in the investment's revaluation reserve is reclassified to profit or loss. In contrast, on derecognition of an investment in equity instrument which the Group has elected on initial recognition to measure at FVTOCI, the cumulative gain or loss previously accumulated in the investment's revaluation reserve is not reclassified to profit or loss, but is transferred to retained earnings.

FINANCIAL LIABILITIES

All financial liabilities are measured subsequently at amortized cost using the effective interest method or at FVTPL.

FINANCIAL LIABILITIES AT FVTPL

Financial liabilities at FVTPL are stated at fair value, with any gains or losses arising on changes in fair value recognized in the consolidated statement of profit or loss to the extent that they are not part of a designated hedging relationship. The net gain or loss recognized in the statement profit or loss incorporates any interest paid on the financial liability.

However, for financial liabilities that are designated as at FVTPL, the amount of change in the fair value of the financial liability that is attributable to changes in the credit risk of that liability is recognized in statement of other comprehensive income, unless the recognition of the effects of changes in the liability's credit risk in other comprehensive income would create or enlarge an accounting mismatch statement of in profit or loss. The remaining amount of change in the fair value of liability is recognized in statement of profit or loss. Changes in fair value attributable to a financial liability's credit risk that are recognized in statement of other comprehensive income are not subsequently reclassified to statement of profit or loss; instead, they are transferred to retained earnings upon derecognition of the financial liability.

Gains or losses on financial guarantee contracts issued by the Group that are designated by the Group as at FVTPL are recognized in profit or loss.

The Group does not have any financial liabilities classified at FVTPL.

FINANCIAL LIABILITIES MEASURED SUBSEQUENTLY AT AMORTIZED COST

Financial liabilities that are not designated as FVTPL are measured subsequently at amortized cost using the effective interest method.

The effective interest method is a method of calculating the amortized cost of a financial liability and of allocating interest expense over the relevant period. The effective interest rate is the rate that exactly discounts estimated future cash payments (including all fees and points paid or received that form an integral part of the effective interest rate, transaction costs and other premiums or discounts) through the expected life of the financial liability, or (where appropriate) a shorter period, to the amortized cost of a financial liability.

DERECOGNITION OF FINANCIAL LIABILITIES

The Group derecognizes financial liabilities when, and only when, the Group's obligations are discharged, cancelled or have expired. The difference between the carrying amount of the financial liability derecognized and the consideration paid and payable is recognized in profit or loss.

OFFSETTING OF FINANCIAL INSTRUMENTS

Financial assets and financial liabilities are only offset and the net amount reported in the consolidated statement of financial position when there is a legally enforceable right to offset the recognised amounts and the Group intends to settle on a net basis.

4. CRITICAL ACCOUNTING JUDGMENTS AND KEY SOURCES OF ESTIMATION UNCERTAINTY

While applying the accounting policies as stated in note 3, management of the Group has made certain judgments, estimates and assumptions that are not readily apparent from other sources. The estimates and associated assumptions are based on historical experience and other factors that are considered to be relevant. Actual results may differ from these estimates.

The estimates and underlying assumptions are reviewed on an ongoing basis. Revision to accounting estimates are recognised in the period of the revision in which the estimate is revised if the revision affects only that period, or in the period of the revision and future periods if the revision affects both current and future periods. The significant judgments and estimate made by management are summarised as follows:

4.1. CRITICAL JUDGMENTS IN APPLYING THE GROUP'S ACCOUNTING POLICIES

The following are the critical judgments, apart from those involving estimations (see 4.2 below), that the management have made in the process of applying the Group's accounting policies and have the most significant effect on the amounts recognised in the consolidated financial statements.

JUDGEMENTS IN DETERMINING THE TIMING OF SATISFACTION OF PERFORMANCE OBLIGATIONS

The Group recognises revenue over time as it performs continuous transfer of control of goods or services to the customers. Because customers simultaneously receive and consumes the benefits provided and the control transfer takes place over time, revenue is also recognised based on the extent of transfer/completion of transfer of each performance obligation (POs). In determining the method for measuring progress for these POs, the Group considered the nature of these goods and services as well as the nature of its performance. The Group's promise under the contracts is to prepare the software and provide them to their customers in number of steps along with support services. Provided that the nature of the products is highly customised and services are highly interrelated, the performance obligation is considered as satisfied upon receipt of acceptance of services from the customer.

Management considers recognizing revenue over time, if one of the following criteria is met, otherwise revenue will be recognized at a point in time:

- a) The customer simultaneously receives and consumes the benefits provided by the Group's performance as the Group perform;
- b) The Group's performance creates or enhances an asset that the customer controls as the asset is created or enhanced; or
- c) The Group's performance does not create an asset with an alternative use to the entity and the entity has an enforceable right to payment for performance completed to date.

CAPITALISATION OF COSTS

Management determines whether the Group will recognise an asset from the costs incurred to fulfil a contract and costs incurred to obtain a contract if the costs meet all the following criteria:

- The costs relate directly to a contract or to an anticipated contract that the Group can specifically identify:
- The costs generate or enhance resources of the Group that will be used in satisfying performance obligations in the future; and
- The costs are expected to be recovered.

<u>DETERMINING WHETHER UNSIGNED AGREEMENTS</u> <u>MEET THE DEFINITION OF CONTRACT UNDER IFRS 15</u>

Certain projects for the Government of Abu Dhabi, its departments or related parties are executed based on letter of intent or letter of award (including estimates of total project cost and timelines) in line with the Group's historical business practice. Management considers such letter of intent and letter of award to meet the definition of a 'contract with customer' under IFRS 15 since the Group and the customer agree upon the essential elements of a contract and any other lawful conditions under letter of intent or letter of award signed by customer. Matters of detail are left to be agreed upon a later date, and the contract is deemed to be made and binding even in the absence of agreement on these matters of detail.

SIGNIFICANT INCREASE IN CREDIT RISK

ECL are measured as an allowance equal to 12-month ECL for stage 1 assets, or lifetime ECL assets for stage 2 or stage 3 assets. An asset moves to stage 2 when its credit risk has increased significantly since initial recognition. IFRS 9 does not define what constitutes a significant increase in credit risk. In assessing whether the credit risk of an asset has significantly increased the Group considers qualitative and quantitative reasonable and supportable forward looking information. The loss rates are adjusted to reflect current and forwardlooking information on macroeconomic factors affecting the ability of the customers to settle the receivables. The Group has identified the GDP, interest rate and consumer price index in which it sells its goods and services to be the most relevant factors, and accordingly adjusts the historical loss rates based on expected changes in these factors.

DETERMINING LEASE TERM

In determining the lease term, management considers all facts and circumstances that create an economic incentive to exercise an extension option, or not exercise a termination option. Extension options (or periods after termination options) are only included in the lease term if the lease is reasonably certain to be extended (or not terminated). Potential future cash outflows have not been included in the lease liability because it is not reasonably certain that the leases will be extended (or not terminated).

The assessment is reviewed if a significant event or a significant change in circumstances occurs which affects this assessment and that is within the control of the lessee.

4.2. KEY SOURCES OF ESTIMATION UNCERTAINTY

The key assumptions concerning the future and other key sources of estimation uncertainty at the end of the reporting period, that have a significant risk of causing a material adjustment to the carrying amount of assets and liabilities within the next financial year, is discussed as below:

CONTRACT ASSETS

Contract assets represent amounts relating to work performed which is yet to be billed to customers. The contract assets expected to be realised after a period of one year from the reporting date are classified and presented as non-current. Significant judgments are involved in management's assessment of the amounts of revenue and contract assets recognised and the recoverability of these amounts. These judgments are reviewed as events occur and accordingly any changes thereon may have an impact on the amount of revenue and contract assets recognised in these consolidated financial statements.

The Group receives lump sum payments from certain clients in settlement of outstanding invoices and as advances for several projects. The allocation of proceeds against invoices and contract assets is determined based on management's judgment.

DISCOUNT RATE USED FOR INITIAL MEASUREMENT OF LEASE LIABILITIES

The Group, as a lessee, measures the lease liability at the present value of the unpaid lease payments at the commencement date. The lease payments are discounted using the interest rate implicit in the lease, if that rate can be readily determined. If that rate cannot be readily determined, the Group uses its incremental borrowing rate.

Incremental borrowing rate is the rate of interest that the Group would have to pay to borrow over a similar term, and with a similar security, the funds necessary to obtain an asset of a similar value to the right-of-use assets in similar economic environment.

The Group determines its incremental borrowing rate with reference to financial facilities available with similar tenure.

CALCULATION OF LOSS ALLOWANCE

When measuring ECL the Group uses reasonable and supportable forward-looking information, which is based on assumptions for the future movement of different economic drivers and how these drivers will affect each other. Loss given default is an estimate of the loss arising on default. It is based on the difference between the contractual cash flows due and those that the lender would expect to receive, considering cash flows from collateral and integral credit enhancements.

Probability of default constitutes a key input in measuring ECL. Probability of default is an estimate of the likelihood of default over a given time horizon, the calculation of which includes historical data, assumptions and expectations of future conditions. As per ECL model, the allowance for contract assets, trade receivables and due from related parties is AED 18,464,625, AED 1,501,288 and AED 3,754,811, respectively, as at 31 December 2023 (2022: AED 18,949,816, AED 1,912,208 and AED 17,162,703).

USEFUL LIVES OF PROPERTY AND EQUIPMENT AND INTANGIBLE ASSETS

As described in note 3, the Group reviews the estimated useful lives of property and equipment, and intangible assets at the end of each annual reporting period in accordance with IAS 16: *Property, plant and equipment* and IAS 38: *Intangible assets*, respectively. Management determined that current year expectations do not differ from previous estimates.

IMPAIRMENT OF PROPERTY AND EQUIPMENT AND INTANGIBLE ASSETS

Property and equipment and intangible assets are assessed for impairment based on assessment of cash flows on individual cash generating units when there is indication of impairment. Cash flows are determined based on contractual agreements and estimations over the useful life of the assets and discounted using a range of discounting rates representing the rate of return on such cash generating units. The net present values are compared to the carrying amounts to assess any probable impairment. Management is satisfied that no impairment provision is necessary on property and equipment and intangible assets.

5. PROPERTY AND EQUIPMENT

	Leasehold improvements AED	Office and computer equipment AED	Furniture and fixtures AED	Motor vehicles AED	Capital work in progress AED	Total AED
Cost						
At January 1 2022	-	46,393,280	8,798,038	-	5,465,959	60,657,277
Additions during the year	1,867,974	7,588,632	-	-	-	9,456,606
Transfers from capital work in progress	5,465,959	-	-	-	(5,465,959)	-
At January 1 2023	7,333,933	53,981,912	8,798,038	-	-	70,113,883
Additions during the year	171,860	109,496,723	145,873	4,479,670	97,345,465	211,639,591
Disposals during the year	-	(16,239)	-	-	-	(16,239)
At 31 December 2023	7,505,793	163,462,396	8,943,911	4,479,670	97,345,465	281,737,235
Accumulated depreciation						
At January 1 2022	-	29,571,773	8,775,131	-	-	38,346,904
Charge for the year	1,466,963	9,108,232	10,739	-	-	10,585,934
At January 1 2023	1,466,963	38,680,005	8,785,870	-	-	48,932,838
Charge for the year	1,498,192	10,183,060	31,893	525,230	-	12,238,375
Disposals during the year	-	(7,926)	-	-	-	(7,926)
At 31 December 2023	2,965,155	48,855,139	8,817,763	525,230	-	61,163,287
Carrying amount At 31 December 2023	4,540,638	114,607,257	126,148	3,954,440	97,345,465	220,573,948
Carrying Amount At 31 December 2022	5,866,970	15,301,907	12,168	-	-	21,181,045

The capital working in progress ("CWIP") as at 31 December 2023 include advances paid for development of low earth orbit (LEO) and high-altitude pseudo satellites (HAPS) amounting to AED 96,845,721.

Depreciation for the year has been allocated as follows:

	2023 AED	2022 AED
Direct costs (note 19)	5,810,602	3,910,426
General and Administrative expenses (note 20)	6,427,773	6,675,508
	12,238,375	10,585,934

The fully depreciated assets amounted to AED 43,981,761 as at 31 December 2023 (2022: AED 30,869,051).
These assets are located in UAE.

6. INTANGIBLE ASSETS

	Tota AED
Cost	
At January 1 2022	9,432,501
Additions during the year	1,034,827
At January 1 2023	10,467,328
Additions during the year	1,160,414
At 31 December 2023	11,627,742
	Tota AED
Amortisation	
At January 1 2022	8,601,750
Charge for the year	508,234
At January 1 2023	9,109,984
Charge for the year	833,943
At 31 December 2023	9,943,927
Carrying amount At 31 December 2023	1,683,815
Carrying amount At 31 December 2022	1,357,344

Intangible assets comprise of computer software, licenses. No impairment loss on intangible assets was recognised during the year.

Amortisation for the year has been allocated as follows:

	2023 AED	2022 AED
Direct costs (note 19)	595,759	264,783
General and administrative expenses (note 20)	238,184	243,451
	833,943	508,234

7. LEASES

The Group leased one warehouse during the year. The lease term is 2 years. Asset and liability recognised in respect of lease is as follows:

	Right-of-use asset AED	Lease liability AED
At 1 January 2022 and at 1 January 2023	-	-
Additions during the year	2,538,871	2,538,871
Depreciation for the year (note 20)	(105,786)	-
Accretion of interest (note 21)	-	11,616
Payments during the year	-	(330,000)
At 31 December 2023	2,433,085	2,220,487

Amounts recognised in the consolidated statement of profit or loss

	2023 AED	2022 AED
Depreciation expense (note 20)	105,786	-
Interest expense (note 21)	11,616	-
Expense relating to short-term lease	968,981	1,778,531
	1,086,383	1,778,531

Lease liability is presented in the consolidated statement of financial position as follows:

	2023	2022
	AED	AED
Current liability	1,226,427	-
Non-current liability	994,060	-
	2,220,487	-

Minimum lease payments due are as follows:

	Lease payments AED	Finance charges AED	Net present value AED
Not later than 1 year	1,329,900	(103,473)	1,226,427
Later than 1 year and not later than 2 years	1,019,700	(25,640)	994,060
	2,349,600	(129,113)	2,220,487

Carrying amount of contract assets is as follows:

	2023 AED	2022 AED
Contract assets	681,380,519	291,219,361
Less: expected credit loss allowance	(18,464,625)	(18,949,816)
	662,915,894	272,269,545

Net contract assets of AED 662,817,449 (2022: AED 270,162,281) pertain to related parties (note 12).

8. REFUNDABLE DEPOSITS

Refundable deposits are placed with a bank against performance guarantees issued to customers.

9. CONTRACT ASSETS

Contract assets balances relate to the Group's right on consideration for goods and services provided but not billed at the reporting date. Contract assets are recognised for any work performed in line with a series of performance related milestones under software development, installation and support service contracts in excess of amounts billed to the customer.

Any amount previously recognised as a contract asset is reclassified to trade receivables at the point at which it is invoiced to the customer. Payments that are not due from the customer until the services are complete and therefore a contract asset is recognised over the period in which the services are performed to represent the entity's right to consideration for the services transferred to date. All the contract assets are expected to be realized within one year hence classified under current assets.

as a second of the second of t

9. CONTRACT ASSETS

Loss allowance on contract assets is as follows:

	Government entities AED	Non-government entities AED	Specific provision AED	Total AED
At 1 January 2022	-	-	-	-
Net re-measurement of ECL	6,547,025	315,034	12,087,757	18,949,816
At 1 January 2023	6,547,025	315,034	12,087,757	18,949,816
Net re-measurement of ECL	(667,415)	182,224	-	(485,191)
		:		
At 31 December 2023	5,879,610	497,258	12,087,757	18,464,625

The following table details the risk profile of amounts due from customers based on the Group's provision matrix. The Group is applying different loss patterns for government and non-government customer segments. The loss rate is further distinguished based on the ageing of contract assets. The following are expected credit loss rates as at 31 December 2023 and 2022.

	Government entities %	Non-government Entities %
Rates applied with due less than 1 year	0.61	0.76
Rates applied with due more than 1 year	2	-

10. CONTRACT COSTS

	2023 AED	2022 AED
Contract costs	4,646,098	539,650

Contract costs represent costs incurred relating to performance obligation on contracts with customers. The revenue related to these performance obligations will be recognised upon completion and acceptance from customers.

11. TRADE AND OTHER RECEIVABLES

	2023	2022
	AED	AED
Trade receivables	8,675,717	1,912,208
Less: expected credit loss allowance	(1,501,288)	(1,912,208)
	7,174,429	-
Advance to suppliers	8,649,979	42,466
Prepayments	2,097,939	-
Accrued profits on Wakala deposits/interest receivable	2,108,450	3,525,818
Security deposits	525,250	-
Other receivables	132,570	31,208
	20,688,617	3,599,492

The average credit period on sales of goods is 30 days (2022: 30 days). No interest is charged on outstanding trade receivables.

The Group measures the loss allowance for trade receivables at an amount equal to lifetime expected credit loss (ECL). The ECL on trade receivables are estimated using a loss rate, with reference to past default experience of the debtor and an analysis of the debtor's current financial position, adjusted for factors that are specific to the debtors, general economic

conditions of the industry in which the debtors operate and an assessment of both the current as well as the forecast direction of conditions at the reporting date.

The Group has adopted a policy of dealing with only creditworthy counterparties. Adequate credit assessment is made before accepting an order for sale of services or goods from counterparty.

Loss allowance on trade receivables movement is as follows:

	Less than 1 year AED	More than 1 year AED	Total AED
At 1 January 2022	-	-	-
Net re-measurement of ECL	-	1,912,208	1,912,208
At 1 January 2023	-	1,912,208	1,912,208
Net re-measurement of ECL	24,064	(434,984)	(410,920)
At 31 December 2023	24,064	1,477,224	1,501,288

12. RELATED PARTY BALANCES AND TRANSACTIONS

The Group, in the ordinary course of business, enters into transactions, at agreed terms and conditions, with related parties. Related parties comprise of the Group's shareholders, directors, senior management and businesses controlled by them and their families or over which they exercise significant management influence as well as key management personnel. The Group, in the ordinary course of business, enters into transactions, with other business enterprises or individuals that fall within the definition of related parties contained in International Accounting Standard 24: Related Party Disclosures. The Group has a related party relationship with the Government of Abu Dhabi through partial ownership of Ultimate Shareholder by an entity owned

by Government of Abu Dhabi, directors and executive officers (including business entities over which they can exercise significant influence, or which can exercise significant influence over the Group).

The Group maintains significant balances with these related parties, which arise from commercial transactions.

Balances and transactions between the Company and s subsidiaries, which are related parties, have been eliminated on consolidation and are not disclosed in this note.

(i) Balances with related parties disclosed in the consolidated statement of financial position includes the following:

Due from related parties	2023 AED	2022 AED
Government entities	143,815,385	147,076,094
Associate	90,891,386	-
Entities under common control	51,251,331	218,357,165
Less: expected credit loss allowance	285,958,102 (3,754,811)	365,433,259 (17,162,703)
	282,203,291	348,270,556
	:	
Due to related parties		
Government entities	10,212,200	10,212,200
Entities under common control (c)	30,849,000	24,057,993
	37,685,283	34,270,193
Loans from related parties		
Entities under common control (a)	-	36,725,000
A shareholder (b)	-	20,566,000
Interest payable (a), (b)	-	1,792,414
	-	59,083,414

Refer to note 13 for details of the Group's cash held with the banks which are related parties. Refer to notes 9, 11, and 17 for details of balances with related parties. The following table shows the movement in lifetime ECL that has been recognised for due from related parties in accordance with the simplified approach set out in IFRS 9.

	Collectively Assessed AED	Individually Assessed AED	Total AED
At 1 January 2022	-	-	-
Net re-measurement of ECL	3,287,986	13,874,717	17,162,703
At 1 January 2023	3,287,986	13,874,717	17,162,703
Net re-measurement of ECL	374,490	92,335	466,825
ECL written off	-	(13,874,717)	(13,874,717)
At 31 December 2023	3,662,476	92,335	3,754,811

The following table details the risk profile of amounts due from customers based on the Group's provision matrix. The Group is applying different loss patterns for government and non-government customer segments. The loss rate is further distinguished based on the ageing of contract assets. The following are expected credit loss rates as at 31 December 2023 and 2022.

	Government entities %	Non-government Entities %
Rates applied with due less than 1 year	0.61	-
Rates applied with due more than 1 year	5	-

The following table shows the movement of loans from related parties:

	2023 AED	2022 AED
At 1 January	59,083,414	53,789,625
Proceeds during the year	-	40,213,875
Repayments during the year	(8,580,939)	-
Interest accrued during the year	126,997	2,772,673
Interest paid during the year	(131,575)	-
Set-off with due from related parties (a), (b)	(49,551,207)	(37,692,759)
Waiver of related party interest payable (a)	(946,690)	-
At 31 December	-	59,083,414

- (a) During the year ended 31 December 2023, the Group has entered into a settlement agreement with the borrower (an entity under common control) to offset the loan facility outstanding amount of AED 36,725,000 against a receivable balance due from another entity under common control (a related party). Interest accrued on the loan facility amounting to AED 946,690 has been waived under the same settlement agreement.
- (b)During the year ended 31 December 2023, the Group has entered into another settlement agreement with the borrower (a shareholder) to partially offset the loan facility balance amounting to AED 11,985,061 and the interest accrued of AED 841,146 against a receivable balance due from another entity under common control (a related party).
- (ii) Transaction with related parties included in the consolidated financial statements includes the following:

	2023 AED	2022 AED
Revenue (note 18)	1,153,304,124	788,344,956
Purchase of services and materials	189,329,376	33,971,561
Acquisition of property and equipment	102,830,184	-
Acquisition of intangible assets	180,000	-
Insurance costs	1,287,526	-
Bank charges incurred on behalf of a related party	1,303,492	-

COMPENSATION OF KEY MANAGEMENT PERSONNEL IS AS FOLLOWS:

	2023	2022
Short-term benefits (AED)	13,205,679	9,012,202
Long-term benefits (AED)	786,171	620,785

13. CASH AND BANK BALANCES

	2023	2022
	AED	AED
Cash on hand	10,000	10,000
Bank balances	78,163,067	38,853,772
Wakala deposits	683,888,388	-
Bank deposits with original maturities less than three months	-	280,655,148
Cash and cash equivalents	762,061,455	319,518,920
Cash and Cash equivalents	702,001,433	319,310,320
Add: term deposits with original maturities more than three months	-	500,000,000
Cook and hards belonger	702.001.455	010 510 000
Cash and bank balances	762,061,455	819,518,920

Balances with banks are assessed to have low credit risk of default since these banks are highly regulated by the central banks of the respective countries. Accordingly, management of the Group estimates the loss allowance on balances with banks at the end of the reporting period at an amount equal to 12 month ECL. None of the balances with banks at the end of the reporting period are past due, and taking into account the historical default experience and the current credit ratings of the bank, the management of the Group have assessed that there is no impairment, and hence have not recorded any loss allowances on these balances.

Wakala deposits have maturities of 2 weeks to 3 months (31 December 2022: nil) from the date of placement and carry profit rates ranging on average from 4.7% to 5.2% (31 December 2022: nil). Deposits are placed on recurring basis and can be terminated anytime without prior notice and with a deduction of Wakala fee and a performance incentive from the actual realised investment profit. Income on Wakala deposits for the year ended 31 December 2023 amounted to AED 16,214,838 (2022: AED nil).

Cash at bank of AED 762,051,455 (2022: AED 819,508,920) pertains to banks which are related parties (note 12). Bank account under the name of a related party amounting to AED 19,633 (2022: AED 79,265) has been assigned for the beneficial interest of the Group.

14. SHARE CAPITAL

Issued and fully paid:	2023 AED	2022 AED
2,571,428,572 shares of AED 0.10 each (2022: 2,571,428,572 shares of AED 0.10 each)	257,142,857	257,142,857

The movement of share capital are as follows:

	2023 AED	2022 AED
At 1 January	257,142,857	3,000,000
Increase in share capital (note 15)	-	197,000,000
Transfer to shareholders' contribution (note 1)	-	(200,000,000)
Issue of shares at inception *	-	183,625
Issue of new shares **	-	256,959,232
At 31 December	257,142,857	257,142,857

As at 1 January 2022, the share capital pertains to that of Bayanat GIQ PJSC (formerly Bayanat for Mapping & Surveying Services- Bayanat PJSC (formerly Bayanat For Mapping and Surveying Services - Bayanat LLC)) (the "subsidiary") comprising of 3,000 authorized and issued shares of AED 1,000 each.

*As at date of establishment, on 28 September 2022, the share capital of the Company comprised of 1,838,236 authorized and issued shares of AED 0.1 each.

**On 3 October 2022, the Shareholder resolved to increase the share capital of the Company to AED 200,000,000 divided into 2,000,000,000 shares of AED 0.1 each and approved the offering and listing of the Company on the Abu Dhabi Stock Exchange. The legal formalities were completed on 12 October 2022.

On 13 October 2022, pursuant to the public offering, the share capital of the Company was increased to AED 257,142,857 divided into 2,571,428,572 shares of AED 0.1 each, with 571,428,572 shares being offered for public subscription. The Company's offer price was set at AED 1.1 per share and was fully subscribed, resulting into share premium of AED 571,428,572. Share issue costs amounted to AED 4,620,400.

15. ADDITIONAL CAPITAL

On 14 September 2021, Ultimate Shareholder resolved to increase the share capital of the subsidiary by AED 197,000,000 by a transfer from retained earnings and reduced the par value per share from AED 1,000 to AED 1. The amended articles of association of the Company were notarized by the Notary Public on 10 January 2022, thus the additional contributed capital is subsequently transferred to share capital.

16. EMPLOYEES' END-OF-SERVICE BENEFITS

	2023	2022
	AED	AED
As at 1 January	5,693,215	3,883,242
Charge for the year	3,024,686	2,488,327
Payments made during the year	(826,705)	(678,354)
At 31 December	7,891,196	5,693,215

Contributions made to the U.A.E. pension fund established by the General Pension and Social Security Agency in respect of U.A.E. national employees during the year amounted to AED 3,543,841 (2022: AED 2,800,652).

17. TRADE AND OTHER PAYABLES

	2023 AED	2022 AED
Trade payables	301,480,697	5,257,621
Accrued expenses	179,641,156	278,867,319
Contract liabilities	130,389,495	18,983,468
VAT payable	7,558,231	7,728,092
Retention payable	160,874	
Less: non-current portion	619,230,453 (6,685,617)	310,836,500
	612,544,836	310,836,500

The average credit period on the purchase of goods is 30-60 days (2022: 30-60 days). The Group has financial risk management policies in place to ensure that all payables are paid within credit period. No interest is charged on other payables.

Contract liabilities of AED 115,454,642 (2022: AED 9,664,384) pertain to related parties (note 12).

18. REVENUE

Revenue from contracts

Entities under common

control

The Group derives its revenue from contracts with customers for the transfer of goods and services over time and at a point in time. Refer to note 25 for revenue for major product lines.

2023

2022

566,385,697

with customers	AED	AED
Products and services transferred at point in time	352,711,189	17,709,484
Products and services transferred over time	806,888,828	770,635,472
	1,159,600,017	788,344,956
Revenue from contracts with customers	2023 AED	2022 AED
Government entities	549,797,634	221,959,259

Other entities 892,945
1,159,600,017 788,344,956

Revenue for the year ended 31 December 2023 amounting to AED 1,153,304,124 (2022: AED 788,344,956)

608,909,438

pertains to related parties (note 12).

The Group derived all of its revenue from its operation in the UAE (2022: UAE).

The transaction price allocated to (partially) unsatisfied performance obligations at 31 December are as setout below.

	2023 AED	2022 AED
Revenue from contracts with customers	2,013,022,364	894,047,404

Management expects that 51% (2022: 37%) of the transaction price allocated to the unsatisfied performance obligations as at 31 December 2023 will be recognised as revenue during the next reporting period. The remaining 49% (2022: 63%) will be recognised in the future years

19. DIRECT COSTS

	2023 AED	2022 AED
Subcontract costs	637,087,994	408,006,271
Materials	121,742,501	31,863,052
Staff costs and allowances	38,549,852	22,374,639
Depreciation of property and equipment (note 5)	5,810,602	3,910,426
Consultancy and professional fee	573,135	1,729,881
Amortisation of intangible assets (note 6)	595,759	264,783
Other expenses	20,412	742,535
	804,380,255	468,891,587

20. GENERAL AND ADMINISTRATIVE EXPENSES

	2023 AED	2022 AED
Staff costs and allowances	103,146,942	53,392,369
Support services and professional fees	22,996,388	14,413,771
Depreciation of property and equipment (note 5)	6,427,773	6,675,508
Marketing	6,167,698	1,747,696
Office expenses	4,505,124	2,937,194
Insurance	2,962,500	1,276,290
Amortisation of intangible assets (note 6)	238,184	243,451
Depreciation of right-of-use assets (note 7)	105,786	-
Other expenses	2,824,760	344,342
	149,375,155	81,030,621

21. FINANCE INCOME / (EXPENSES)

	:	
	2023	2022
	AED	AED
Interest income	13,085,741	4,401,042
Bank charges	(2,799,020)	(391,394)
Foreign exchange loss	(597,456)	-
Interest on contract liabilities	(406,160)	-
Interest on loans from related parties (note 12)	(126,997)	(2,772,673)
Interest on lease liabilities (note 7)	(11,616)	-
Finance expenses	(3,941,249)	(3,164,067)

22. PROFIT FOR THE YEAR

The profit for the year is impacted by the below major expenses:

	2023 AED	2022 AED
Staff cost and allowances (notes 19 and 20)	141,696,794	75,767,008
Depreciation of property and equipment (note 5)	12,238,375	10,585,934
Amortisation of intangible assets (note 6)	833,943	508,234
Depreciation of right-of-use assets (note 7)	105,786	-

23. CONTINGENT LIABILITIES

The Group had the following contingent liabilities and commitments outstanding at 31 December:

	2023 AED	2022 AED
Performance guarantees (a)	344,166,231	284,733,471
Letters of credit (a)	54,960,777	-
Capital commitments (b)	222,572,384	1,917,274

(a) Performance guarantees and letters of credit were issued in the normal course of business.

(b) Contracted capital commitments are related to low earth orbit (LEO) and high-altitude pseudo satellites (HAPS) assets which are under construction.

97

24. FINANCIAL INSTRUMENTS

MATERIAL ACCOUNTING POLICY INFORMATION

methods adopted, including the criteria for recognition, the basis of measurement and the basis on which income and expenses are recognised, in respect of each class of financial asset, financial liability and equity instrument are disclosed in note 3 to the consolidated financial statements.

CAPITAL RISK MANAGEMENT

The Group manages its capital to ensure that it will be able to continue as a going concern while maximising the return to stakeholders through the optimisation of the debt and equity balance.

FINANCIAL RISK MANAGEMENT OBJECTIVES

The Group's finance department monitors and manages the financial risks relating to the operations of the Group. These risks include market risk, credit risk and liquidity risk. The Group does not enter into or trade in derivative financial instruments for speculative or risk management purposes.

MARKET RISK MANAGEMENT

Market risk is the risk that changes in market prices, such as foreign exchange rates, interest rates and equity prices will affect the Group's income or the value of its holdings of financial instruments. The objective of market risk management is to manage and control market risk exposures within acceptable parameters, while optimising the return.

FOREIGN CURRENCY RISK MANAGEMENT

Currency risk is the risk that the value of a financial instrument will fluctuate due to changes in foreign exchange rates. The Group is not exposed to any significant exposure to currency risk as majority of its monetary assets and liabilities are denominated in USD or AED which is pegged to USD.

CREDIT RISK MANAGEMENT

Credit risk refers to the risk that a counterparty will default on its contractual obligations resulting Details of the material accounting policy information and in financial loss to the Group. As at 31 December 2023, the Group's maximum exposure to credit risk without considering any collateral held or other credit enhancements, which will cause a financial loss to the Group due to failure to discharge an obligation by the counterparties and financial guarantees provided by the Group arises from the carrying amount of the respective recognised financial assets as stated in the consolidated statement of financial position.

> In order to minimise credit risk, the Group maintain the Group's credit risk gradings to categorise exposures according to their degree of risk of default. The credit rating information is supplied by independent rating agencies where available and, if not available, the management uses other publicly available financial information and the Group's own trading records to rate its major customers and other debtors.

The Group's exposure and the credit ratings of its counterparties are continuously monitored and the aggregate value of transactions concluded is spread amongst approved counterparties.

The tables below detail the credit quality of the Group's financial assets, contract assets and financial guarantee contracts, as well as the Group's maximum exposure to credit risk by credit risk rating grades.

	Notes	External credit ratings	Internal credit ratings	12 month Or lifetime ECL	Gross carrying amount AED	Loss Allowance AED	Net Carrying amount AED
31 December 2023							
Trade receivables	11	N/A	(i)	Lifetime ECL	8,675,715	(1,501,288)	7,174,429
Refundable deposit	8	N/A	(i)	Lifetime ECL	24,828,420	-	24,828,420
Due from related parties	12	N/A	(i)	Lifetime ECL	285,958,102	(3,754,811)	282,203,291
Bank balance	13	АА	N/A	12-month ECL	762,051,455	-	762,051,455
Contract assets	9	N/A	(i)	Lifetime ECL	681,380,519	(18,464,625)	662,915,894
31 December 2022							
Trade receivables	11	N/A	(i)	Lifetime ECL	1,912,208	(1,912,208)	-
Refundable deposit	8	N/A	(i)	Lifetime ECL	24,828,420	-	24,828,420
Due from related parties	12	N/A	(i)	Lifetime ECL	365,433,259	(17,162,703)	348,270,556
Bank balance	13	AA	N/A	12-month ECL	819,508,920	-	819,508,920
Contract assets	9	N/A	(i)	Lifetime ECL	291,219,361	(18,949,816)	272,269,545

(i) For trade receivables, contract assets, refundable deposits and due from related parties, the Group has applied the simplified approach in IFRS 9 to measure the loss allowance at lifetime ECL. The Group determines the expected credit losses on these items by using a loss rate, estimated based on historical credit loss experience based on the past due status of each debtor, adjusted as appropriate to reflect current conditions and estimates of future economic conditions.

LIQUIDITY RISK MANAGEMENT

Liquidity risk is the risk that the Group will be unable to meet its funding requirements. To manage this risk, the Management periodically assesses liquidity needs and ensures adequate reserves are maintained. Management also monitors forecast and actual cash flows on a regular basis and attempts to match the maturity profiles of the Group's financial assets and liabilities.

The following table summarises the maturity profile of the Group's financial liabilities, with maturities determined on the basis of the remaining period from the end of the reporting period to the contractual repayment date. The maturity profile is monitored by management to ensure adequate liquidity is maintained.

	Current less than 1 Year AED	Non-current greater than 1 Year AED	Total AED
31 December 2023			
Trade and other payables (excluding contract liabilities and VAT payable)	481,282,727	-	481,282,727
Due to related parties	37,685,283	-	37,685,283
Lease liabilities	1,226,427	994,060	2,220,487
	520,194,437	994,060	521,188,497
31 December 2022			
Trade and other payables (excluding contract liabilities and VAT payable)	284,124,940	-	284,124,940
Due to related parties	34,270,193	-	34,270,193
Loan from related parties	59,083,414	-	59,083,414
	377,478,547	-	377,478,547

FAIR VALUE OF FINANCIAL INSTRUMENTS

Management considers that the fair values of financial assets and financial liabilities in the consolidated financial statements approximate their carrying amounts.

Fair value is the price that would be received to sell an asset or paid to transfer a liability in an orderly transaction between market participants at the measurement date, regardless of whether that price is directly observable or estimated using another valuation technique.

The fair value measurements are categorised into Level 1, 2 or 3 based on the degree to which the inputs to the fair value measurements are observable and the significance of the inputs to the fair value measurement in its entirety, which are described as follows:

Level 1 inputs are quoted prices (unadjusted) in active markets for identical assets or liabilities that the entity can access at the measurement date;

Level 2 inputs are inputs, other than quoted prices included within Level 1, that are observable for the asset or liability, either directly or indirectly; and

Level 3 inputs are unobservable inputs for the asset or liability.

25. OPERATING SEGMENTS

The Group has four reportable segments, as described below. Reportable segments offer different products and services and are managed separately because they require different technology and operational marketing strategies. For each of the strategic business units, the Group's executive management reviews internal management reports on at least a quarterly basis. The following summary describes the operations in each of the Group's reportable segment:

- Smart Geospatial Solutions (SGS): The SGS division is a geospatial one-stop shop offering end-to-end services from data acquisition and processing to artificial intelligence services, to a growing number of sectors such as defense, environment, energy & resources, smart cities, and transportation.
- Smart Mobility Solutions (SMOS): The SMOS division is the pioneer of autonomous driving and unmanned systems in MENA with a proven technological capability and know-how including Autonomous Solutions, Cloud Infra, Digital Twins, Charging Infrastructure, Transportation Super Apps, and Testing and Simulation.
- Smart Operations Solutions (SOPs): The SOP division is driving the revolution in how entities approach their operations, by providing customers the latest Al-powered innovative technological solutions which deliver both superior efficiency and efficacy.
- Smart Space Solutions (SPAS): The SPAS division is a vertical Al-powered information solutions provider, utilizing space-based platforms across Remote Sensing, and Communication to deliver timely, actionable insights to various industries.

The Group does not allocate segment results of the holding Company that performs financing activities and certain other functions. Results of the Company are not significant to be disclosed as operating segment because quantitative thresholds are not met and are presented as *Other*.

Information regarding the results of each reportable segment is included below. Performance is measured based on segment profit, as included in the internal management reports data reviewed by the Group's executive management. Segment profit is used to measure performance as management believes that such information is the most relevant in evaluating the results of certain segments relative to other entities that operate within these industries.

97

2023	Smart Geospatial Solutions (SGS) AED	Smart Mobility Solutions (SMOS) AED	Smart Operations Solutions (SOPs) AED	Smart Space Solutions (SPAS) AED	Other AED	Total AED
Revenue	323,547,049	100,821,753	558,062,716	177,168,499	-	1,159,600,017
Direct cost	(178,041,789)	(92,349,467)	(502,823,373)	(31,165,626)	-	(804,380,255)
Gross profit	145,505,260	8,472,286	55,239,343	146,002,873	-	355,219,762
Indirect costs (net)	(51,957,818)	(8,136,667)	(47,943,122)	(34,742,564)	19,939,273	(122,840,898)
Reportable segment profit	93,547,442	335,619	7,296,221	111,260,309	19,939,273	232,378,864
2022						
Revenue	265,598,055	230,265,750	292,481,151	-	-	788,344,956
Direct cost	(71,293,532)	(141,712,483)	(255,885,572)	-	-	(468,891,587)
Gross profit	194,304,523	88,553,267	36,595,579	-	-	319,453,369
Indirect costs (net)	(63,975,874)	(29,338,006)	(27,442,712)	-	3,595,567	(117,161,025)
Reportable segment profit	130,328,649	59,215,261	9,152,867	-	3,595,567	202,292,344

26. EARNINGS PER SHARE

The following reflects the calculation of weighted average number of shares for the purposes of basic earnings per share:

	2023 Shares	2022 Shares
As At 1 January	2,571,428,572	2,000,000,000
Issuance of new shares (refer note 14)	-	95,499,022
	2,571,428,572	2,095,499,022

According to IAS 33, Earnings per share, an increase in shares as a result of capitalisation and share split, the calculation of basic earnings per share for all periods should be adjusted retrospectively. Thus, the Company adjusted the capitalisation and share split at the beginning of the earliest period presented.

Basic earnings per share amounts are calculated by dividing the profit attributable to shareholders of the Company by the weighted average number of ordinary shares outstanding during the year.

The following reflects the profit and share data used in to calculate earnings per share:

	2023	2022
Profit attributable to the shareholders of the company (AED)	232,378,864	202,292,344
Weighted average number of ordinary shares issued	2,571,428,572	2,095,499,022
Basic earnings per share (AED)	0.09	0.10

Diluted earnings per share are not applicable as the Company has not issued any instruments which would have an impact on earnings per share.

99

27. INVESTMENT IN ASSOCIATE

Details of the Group's associate are as follows:

Associate	Place of incorporation and operations	Percentage of ownership		Principal activities
		2023	2022	Principal activities
Sindan-Additive Manufacturing Center of Excellence L.L.C (1)	Abu Dhabi, UAE	25%	-	Building engineering consultancy with 3E Printing Technology decoration design 8 implementation using Printing Technology exporting and importing

(1) Sindan-Additive Manufacturing Center of Excellence (the "Associate") has been incorporated on 15 June 2023 under trade licence CN-4941831 as a Limited Liability Company in Abu Dhabi, UAE. The Group has 25% ownership in the Associate. As at 31 December 2023, the Group has not contributed to its percentage of ownership in the share capital.

28. CORPORATE INCOME TAX

On 9 December 2022, the UAE Ministry of Finance released the Federal Decree-Law No. 47 of 2022 on the Taxation of Corporations and Businesses (the Law) to enact a Federal corporate tax (CT) regime in the UAE. The CT regime will become effective for accounting periods beginning on or after 1 June 2023.

The Cabinet of Ministers Decision No. 116 of 2022 specifies the threshold of income over which the 9% tax rate would apply and accordingly, the Law is now considered to be substantively enacted. A rate of 9% will apply to taxable income exceeding AED 375,000, a rate of 0% will apply to taxable income not exceeding AED 375,000 and a rate of 0% on qualifying income of free zone entities.

The Group has conducted an assessment of the potential impact of these laws and regulations. Based on this assessment, the Group has determined that no deferred tax implications to be considered in the preparation of these consolidated financial statements.

29. IFRS SUSTAINABILITY DISCLOSURE STANDARDS

On 26 June 2023, the International Sustainability Standards Board (ISSB) published first two IFRS Sustainability Disclosure Standards at the IFRS Foundation Conference 2023:

- IFRS S1 General Requirements for Disclosure of Sustainability-related Financial Information IFRS S1 sets out overall requirements with the objective to require an entity to disclose information about its sustainability related risks and opportunities that is useful to the primary users of general purpose financial reports in making decisions relating to providing resources to the entity.
- IFRS S2 Climate-related Disclosures IFRS S2 sets out the requirements for identifying, measuring and disclosing information about climate-related risks and opportunities that is useful to primary users of general purpose financial reports in making decisions relating to providing resources to the entity.

Subject to adoption by the local jurisdiction, both Standards are effective for annual periods beginning on or after 1 January 2024, with substantial transitional reliefs to allow preparers more time to align reporting of sustainability related financial disclosures and financial statements.

30. COMPARATIVE FIGURES

Certain comparative figures were reclassified to conform with the current year's presentation. Such reclassifications have no effect on the results or the equity of the Group.

31. AUTHORISATION OF THE CONSOLIDATED FINANCIAL STATEMENTS

The consolidated financial statements were approved by management and authorised for issue on: 7 February 2024...

DISCLAIMER

This Report may contain "forward-looking statements" with respect to Bayanat AI PLC (together with its subsidiaries. the "Group") financial condition, results of operations and businesses and certain of the Group's plans and objectives. In particular, such forward-looking statements include, but are not limited to, statements with respect to: growth projections relating to the industry or segments thereof over specified periods; competitive positioning and growth potential; expectations of the Group's future financial condition, performance or results of operations; the Group's contracted future revenues; ability to secure new revenue opportunities (currently identifiable or otherwise); potential for diversification; financial ability to pursue future opportunities; expected date of commencement of commercial operations on new missions; ability to deliver anticipated new products and services that will meet or exceed expectations and stimulate demand; factors expected to stimulate demand or uptake; future prospects of certain technologies and solutions; price evolution of products and services; the characteristics of, and ability to deliver against, our progressive dividend policy. Forward-looking statements are sometimes, but not always, identified by their use of a timeframe or date in the future or such words as "will", "anticipates", "positioned", "set to", "set for", "poised", "expects", "believes", "intends" (including in their negative form or other variations). By their nature, forward-looking statements are inherently predictive, speculative and involve risk and uncertainty because they relate to events and depend on circumstances that may or may not occur in the future. There are a number of factors that could cause actual results and developments to differ materially from those expressed or implied by these forward-looking statements. No assurances can be given that the forward-looking statements in this document will be realised. Subject to compliance with applicable law and regulations, Bayanat AI PLC does not intend to update these forward-looking statements and does not undertake any obligation to do so. You are therefore cautioned not to place any undue reliance on forward-looking statements.

